Agenda item 1 ECYP/S6/21/7/1

Education, Children and Young People Committee 7th Meeting, 2021 (Session 6), Wednesday 3 November Pre-Budget Scrutiny

Introduction

This paper provides background information for the evidence session with the Auditor General for Scotland, Accounts Commission and Audit Scotland. The evidence session is intended to inform the Committee's pre-budget scrutiny.

Evidence session

The Committee will take evidence from—

- Stephen Boyle, Auditor General for Scotland;
- Sharon O'Connor, Member, Accounts Commission;
- Tricia Meldrum, Senior Manager, Audit Scotland; and
- Rebecca Seidel, Senior Manager, Audit Scotland.

Supporting Information

A written submission from Audit Scotland is provided at **Annexe A** to this paper. A copy of the Audit Scotland report, 'Improving outcomes for young people through school education', referred to in the written submission is at **Annexe B**. A written submission from Universities Scotland regarding the forthcoming Scottish Government Budget 2022-23 is at **Annexe C**. Lastly, a SPICe briefing, including suggested lines of questioning, is at **Annexe D**.

Stephen Herbert
Clerk
Education, Children and Young People Committee
29 October 2021

EDUCATION, CHILDREN AND YOUNG PEOPLE COMMITTEE

WEDNESDAY 3 NOVEMBER 2021

PRE-BUDGET SCRUTINY WITH THE AUDITOR GENERAL AND ACCOUNTS COMMISSION

BRIEFING PAPER

- The Auditor General for Scotland (AGS) and the Accounts Commission have published a range of outputs relevant to the Committee's policy areas. This paper highlights some of the findings from our audit work relevant to the Committee's pre-budget scrutiny. We have particularly focused on outcomes for the people who use public services in Scotland.
- 2. The paper provides additional information to brief the Committee on the Accounts Commission and AGS' joint report *Improving outcomes for young people through school education*, which was published in March 2021.
- 3. In setting the scene, we would draw the Committee's attention to three overarching outputs of particular relevance to the Committee's pre-budget scrutiny:
 - In 2019 we published <u>Planning for outcomes</u>. This highlights the importance of national and local policy setting out what outcomes it intends to achieve for people, and data and evidence being available to measure progress and take further action if needed.
 - Both the AGS and the Interim Chair of the Accounts Commission have recently
 published blogs reflecting on 10 years since the report of the Christie Commission.
 In September, the AGS published <u>Christie's clarion call can't wait another decade</u>
 and in October, the Interim Chair of the Accounts Commission published <u>Christie it</u>
 really is now or never. Both reflected on the ongoing challenges in tackling
 inequalities in Scotland, the continuing need to increase the focus on prevention
 and the need to focus on outcomes when assessing the performance of public
 services, rather than inputs.
- 4. The sections below set out relevant findings from our recent work on policy areas within the Committee's remit.

Early years

- 5. The Auditor General and Accounts Commission published their joint report Early leaning and childcare: follow up in March 2020 on planning for the expansion to 1,140 hours of funded ELC. This found that the Scottish Government and councils were making steady progress to deliver the expansion of funded early learning and childcare (ELC) in August 2020 but there were still risks around having the required workforce and infrastructure in place on time. The Scottish Government's plans to evaluate the expansion of funded ELC were well advanced and work was under way to capture important baseline information. However, there were still challenges to the evaluation process. For example, it was not yet clear how the longer-term economic benefits would be assessed, or how family wellbeing would be measured.
- 6. Due to Covid-19, the timescale for the expansion was changed from August 2020 to August 2021. We plan to carry out further audit work in 2022 on whether the expansion was delivered as planned and how much it cost. At a later stage we will carry out further audit work on the impact of the expansion on outcomes.

School education

- 7. The Auditor General and Accounts Commission published their joint report <u>Improving outcomes for young people through school education</u> in March 2021. It looks at how effectively Scottish Government, councils and their partners were improving outcomes for young people through school education before the Covid-19 pandemic, the subsequent impact of the pandemic and the response of the education sector. The report reflects developments up to early January 2021.
- 8. The Scottish Government's two priorities for school education are to raise attainment for all and to close the poverty-related attainment gap. Nationally, exam performance and other attainment measures have improved since the Accounts Commission last reported on school education in 2014. But the rate of improvement up to 2018/19, the last year of comparable data, has been inconsistent across different measures. There is wide variation in performance across the country, with evidence of worsening performance on some measures in some councils. The Scottish Government's national aim is to improve outcomes for all, but it has not set out by how much or by when.
- 9. School education in Scotland is not just about exam results. It also aims to improve children and young people's health and wellbeing and support wider outcomes such as vocational qualifications. In recent years there has been an increase in the types of opportunities, awards and qualifications available to children and young people and an

- increase in the number awarded. However better data is needed to understand if other outcomes that are reflected in national policy and Curriculum for Excellence (CfE), such as wellbeing and confidence, are improving.
- 10. The poverty-related attainment gap is still wide and progress in reducing it has been slower than the Scottish Government set out in its aims. Improvement needs to happen more quickly and there needs to be greater consistency across the country to address the inequalities which existed before Covid-19 and which have increased as a result. The Scottish Government and councils recognise that addressing inequalities needs to be at the core of the response to Covid-19, longer term recovery and improvement. The report recommends that the Scottish Government should continue to lead the development of priorities for education recovery and improvement, being clear about the anticipated outcomes and milestones.
- 11. Those involved in planning, delivering and supporting school education were working well together prior to the pandemic. This helped them to collaborate to deliver a rapid response to Covid-19 in exceptionally challenging circumstances. The pandemic has also reinforced the importance of school education and other sectors working together to tackle issues which affect young people's life chances and outcomes, such as child poverty and health and wellbeing and the report recommends that recent focus on this needs to continue. The report recommends that there should continue to be a coordinated policy response both within, and across, the Scottish Government and local government when planning to improve longer-term outcomes for children and young people and delivering the education recovery response to the equality impacts of Covid-19.
- 12. Most of the real-terms increase in spending on primary and secondary school education across Scotland since 2013/14 can be attributed to the Attainment Scotland Fund (ASF). The Scottish Government set this up in 2015/16 to close the poverty-related attainment gap. When this is excluded, real-terms spending by councils increased by 0.7 per cent during the period, to just over £4.1 billion. When it is included, spending increased by 5.1 per cent in real terms, from £4.1 billion to £4.3 billion. The Scottish Government had put over £200 million of extra money into Covid-19 mitigation measures and education recovery by early January 2021.
- 13. The nine councils with the highest proportions of pupils living in the most deprived areas, based on the Scottish Index of Multiple Deprivation (SIMD), receive additional funding through the ASF. Councils also receive some additional ASF funding for individual schools based on SIMD, and schools receive additional funding through the

Pupil Equity Fund (which is part of the ASF) based on the number of pupils eligible for free school meals. The way that ASF funding has been targeted through SIMD does not fully capture pupils living in poverty, for example rural poverty and isolated deprivation in more affluent areas. The ASF is due to end in 2022.

- 14. Since we published the report, the OECD published its review of CfE in June 2021. While consideration of the curriculum is outwith our remit, there are commonalities between our report and that of the OECD. For example, in relation to outcomes, both reports comment that:
 - the National Improvement Framework (NIF) indicators do not fully align with the anticipated outcomes set out in national policy and CfE
 - there is an emphasis on measures of attainment, and this fails to recognise and promote the broader aims of CfE and value wider outcomes for young people.
- 15. Following the OECD review, the Scottish Government announced that the Scottish Qualifications Agency (SQA) will be replaced with a new specialist agency for both curriculum and assessment and that Education Scotland will be reformed, so that it is no longer responsible for inspections. Professor Ken Muir is currently leading work to advise the Scottish Government on taking forward these reforms. The Scottish Government will need to maintain a focus on outcomes as it takes forward structural changes in the Scottish education system. In Planning for outcomes we said:
 - "...new policies, strategies or plans should set out the outcomes they are aiming to achieve and the intermediate outputs, measures and milestones. Aligning activities with outcomes involves considering what a proposed new strategy is aiming to achieve at the outset and being clear what success will look like."

Further and higher education

Colleges

16. The AGS appoints external auditors to Scotland's 20 incorporated colleges and Glasgow Colleges' Regional Board. We use the information in the annual accounts and annual audit reports to present an overall picture of the financial health of the sector and the main issues and risks facing it. The most recent commentary on Scotland's Colleges, based on the 2019/20 annual audits, was published in May 2021.

- 17. This focused on the increasingly tight financial environment that colleges are operating in. We reported that the gap between the sector's total income and expenditure is widening, and was £54 million in academic year 2019-20. This is forecast to continue because of costs that are beyond colleges' direct control, such as pensions and depreciation of assets. After stripping out these costs, the sector's underlying financial position (adjusted operating position) was a surplus of £3.8 million in 2019-20.1 This was around £9 million lower than the previous year.
- 18. Scottish Government funding (provided through grants from the SFC) provided 77 per cent of the college sector's income in 2019-20 and staff costs accounted for 68 per cent of expenditure. Two of the biggest financial challenges facing colleges are increases in employer contributions to pension schemes and additional staff costs arising from both cost of living pay awards and the outcome of the National Bargaining job evaluation for support staff. Scottish Government funding for the sector continues to rise it received over £615 million of revenue funding in financial year 2019/20, a two per cent real terms increase. Increases in Scottish Government revenue funding for the college sector over recent years have primarily covered additional costs from harmonising staff terms and conditions.
- 19. Covid-19 has increased the financial pressures and uncertainties already facing colleges. The annual audits for academic year 2020-21 are currently underway and will be reported in early 2022. Based on colleges' financial forecasts, the Scottish Funding Council (SFC) estimates that the impact of Covid-19 in 2020-21 may not be as severe as initially anticipated.²
- 20. In return for their funding from the SFC, college regions agree a range of outcomes they aim to deliver each year. College Outcome Agreements contain ten measures to assess colleges' progress. Within these ten measures there are national priority measures based around learning activity delivered (measured in 'credits'), the achievement of qualifications (attainment) and students going on to employment or further study (positive destinations). The SFC publishes data on college performance and outcomes for students each year.
- 21. We last reported on colleges' performance in <u>Scotland's Colleges 2019</u> (June 2019), drawing on SFC data for 2017-18. We noted that there is considerable variation across individual colleges in terms of student attainment and retention and those going on to positive destinations. Across the sector, we reported that:

¹ These figures do not include the six non-incorporated colleges or Scotland's Rural College.

² Coherence and Sustainability: Financial Sustainability of Colleges and Universities (sfc.ac.uk)

- Average attainment rates have remained relatively static, although the SFC aims to increase the proportion of full-time students completing their course successfully to 75 per cent by 2020-21. Attainment rates in 2017-18 were 66.1 per cent for students in full-time further education and 71.3 per cent for those in full-time higher education.
- Students from an ethnic minority, on average, achieve better results than the overall student population, but more work is required to close the attainment gap for the rest of the identified student groups. Attainment gaps exist for students from the most deprived areas, students with disabilities and care-experienced students.
- Challenges still exist in improving student retention. The proportion of full-time further education students that completed their course remained unchanged in 2017-18, but the proportion fell slightly for part-time and higher education students.
- A slightly higher proportion of students gaining a qualification went on to positive destinations in 2016-17. Data shows that 84.5 per cent of all student qualifiers (with destinations confirmed) entered a positive destination, compared to 82.7 per cent in 2015-16. Around two-thirds of all qualifiers went on to further study or training and 17.7 per cent of all qualifiers entered work.

Universities

- 22. The Auditor General published a report on the <u>Finances of Scottish Universities</u> in September 2019, based on financial data up to academic year 2017-18. The Scottish university sector is diverse and it is difficult to provide an overall picture of the sector. Many sector-level indicators are disproportionately affected by three of the four ancient universities (Edinburgh, Glasgow and St Andrews), which generally report the strongest financial positions.
- 23. While the aggregated underlying financial position in 2017-18 showed the sector overall to be in good and stable financial health, it masked significant variation between individual institutions. Surpluses were concentrated in three of the ancient universities, while more than half of universities were in deficit. The financial position was worse for most modern and chartered universities than in 2014-15.
- 24. In 2017-18, tuition fees replaced SFC grants as the single largest source of income for the university sector. Scottish Government funding (provided through grants from the SFC) accounted for 30 per cent of total income (£1.1 billion in 2017-18), while tuition

- fees accounted for 32 per cent. Again, there is significant variation in the extent to which individual intuitions rely on SFC funding.
- 25. The university sector faces financial pressures and uncertainties, including pension costs, estates costs and the impact of the UK leaving the EU. Generally, the ancient universities are better placed to respond to these pressures, because of their ability to generate income from other sources and the balances in their reserves. Covid-19 exacerbated existing pressures and introduced financial challenges, particularly for universities with high levels of commercial and international income. The impact of this may start to be seen in universities' annual accounts for academic year 2020-21.
- 26. Outcome agreements between the SFC and universities set out what universities plan to deliver in return for SFC funding. These agreements are expected to identify targets to demonstrate what progress individual universities are making towards the Scottish Government's priorities and national measures for the sector. However, in 2017-18 we reported that it was difficult to determine whether universities were delivering all that Scottish ministers expected of them. Many universities did not have agreed targets for some outcome agreement measures relating to teaching and research and, in some cases, as few as two universities met their targets.

Scottish Funding Council review

- 27. In June 2020, the Scottish Government commissioned the SFC to undertake a review of the provision and sustainability of tertiary education and research. The SFC published its <u>final report</u> and recommendations in June 2021. The report calls for greater collaboration across colleges and universities, the development of longer-term public funding assumptions to help institutions' planning, investment in more targeted research, better recognition of the importance of international education, and more systematic engagement with employers to respond to their needs.
- 28. The review recommends that the SFC, in collaboration with stakeholders, develops a new overarching National Impact Framework for colleges and universities. The framework would provide a more direct line of sight to Scotland's National Performance Framework, UN Sustainable Development Goals and the Scottish Government's strategic intent. The report calls for a revised approach to Outcome Agreements, in the context of this new framework, to ensure investment provides the right mix of diverse education and skills provision.
- 29. The Scottish Government <u>responded</u> to the recommendations in the SFC's review at the end of October 2021. Taking forward these recommendations will require

collaboration between the SFC, Scottish Government, colleges, universities, Skills Development Scotland (SDS) and other stakeholders. We will watch closely how these organisations work together to implement the recommendations of the review.

<u>Skills</u>

- 30. Post-school skills provision in Scotland is mainly delivered through colleges, universities, apprenticeships and other work-based learning. The Scottish budget for 2021/22 included around £1.9 billion for the Scottish Funding Council, to fund the university and college sectors, and around £230 million for Skills Development Scotland, which supports people and businesses to develop the skills they need (including delivering apprenticeships and other work-based learning).
- 31. Audit Scotland is currently undertaking a performance audit on skills, on behalf of the Auditor General. The audit will assess how effectively the Scottish Government, SDS and the SFC are working together to ensure that the skills system responds to needs of individuals and employers in Scotland. It will examine the extent to which governance arrangements and strategic plans support an integrated approach to skills planning. Further details of the audit scope can be found <a href="https://example.com/here.c

Annual audit reports

- 32. Audit Scotland carries out annual audits of Education Scotland, the Scottish Funding Council, the Scottish Qualifications Agency (SQA) and Skills Development Scotland and reports the findings. We will continue to monitor the impact of the planned reform of the SQA and Education Scotland on those organisations' delivery of their remits.
- 33. As in previous years, and for other central government bodies, the Education Scotland Annual Audit Report 2019/20 comments on the challenges of the Scottish Government's approach to allocating funding to Education Scotland. It notes that 'The setting of a budget, which excludes a significant element of the agency's core expenditure, and then drip-feeding further budget allocations is an impediment to efficient and effective short-term budget planning and monitoring. It also presents an obstacle to preparing medium to longer term funding strategies to address the agency's priorities.'
- 34. The <u>SQA Annual Audit Report 2019/20</u> did not raise any particular concerns but noted the planned reviews by the OECD and by Professor Priestley on the national qualifications experience in 2020 when examinations were cancelled.

- 35. The Scottish Funding Council Annual Audit Report 2019/20 notes the complexities of the SFC's budget management process, with the application of a financial year budget to an academic year, along with the need to manage budget pressures and commitments. It highlights the work the SFC is doing to build a more detailed picture of the financial position of colleges and universities, and recommends that it uses this information to inform the development of its own medium to longer-term financial plans.
- 36. The Skills Development Scotland Annual Audit Report 2019/20 highlights ongoing potential cash flow issues due to delays in receiving European Social Fund (ESF) funding, underlining the need for SDS to keep its financial plans under close review. SDS has an effective longer-term financial plan which is underpinned by scenario planning, which will be vital in helping SDS be flexible and responsive to its financial position and changing demands on its services.
- 37. The 2020/21 annual audit reports for these organisations will be published in March 2022.

Planned performance audit work

- 38. As part of our longer-term work programme, we plan to carry out audit work in the following areas of interest to the Committee:
 - The impact of the expansion in funded early learning and childcare
 - Outcomes for children with additional support needs and for care-experienced children and young people
 - Child poverty.

Improving outcomes for young people through school education



ACCOUNTS COMMISSION





Contents

Key messages	3
Outcomes	11
Inequalities	25
Working together to improve outcomes	34
Spending on education	42
Endnotes	49
Appendix 1. Methodology	52
Appendix 2. Advisory group	55

Links



PDF download



Web link



Exhibit data

When viewing this report online, you can access background data by clicking on the graph icon. The data file will open in a new window.

Audit team

The core audit team consisted of: Tricia Meldrum, Beverley Oakman, Zoe McGuire and Martin Allan, with support from colleagues and under the direction of Antony Clark.

Key messages

- 1 School education is not just about exam results. It also aims to improve children's and young people's health and wellbeing and support wider outcomes such as vocational qualifications. The Covid-19 pandemic has affected children and young people in many ways, including their learning, wellbeing and economic circumstances. Pupils living in the most challenging circumstances have been most affected by school closures.
- 2 Those involved in planning, delivering and supporting school education were working well together prior to the pandemic. This strong foundation helped them to collaborate to deliver a rapid response to Covid-19 in exceptionally challenging circumstances. The pandemic has reinforced the importance of school education and other sectors working together to tackle issues which affect young people's life chances and outcomes, such as child poverty and health and wellbeing.
- 3 Both national education policy and the curriculum reflect the importance for pupils of different pathways and opportunities, and outcomes beyond exam results. There has been an increase in the types of opportunities, awards and qualifications available to children and young people and an increase in the number awarded. However, better data is needed to understand if other outcomes, like wellbeing and confidence, are improving.
- 4 There is wide variation in education performance across councils, with evidence of worsening performance on some indicators in some councils. At the national level, exam performance and other attainment measures have improved. But the rate of improvement up until 2018–19 has been inconsistent across different measures.

- Measuring progress has been hampered by the cancellation of exams and other data gaps caused by Covid-19. This could create risks around accountability.
- The poverty-related attainment gap remains wide and inequalities have been exacerbated by Covid-19. Progress on closing the gap has been limited and falls short of the Scottish Government's aims. Improvement needs to happen more quickly and there needs to be greater consistency across the country. The government and councils recognise that addressing inequalities must be at the heart of the response to Covid-19, longer-term recovery and improving education.
- 6 Council spending on primary and secondary school education across Scotland increased by 5.1 per cent in real terms between 2013/14 and 2018/19, from £4.1 billion to £4.3 billion. Most of the real-terms increase in spend can be attributed to the Attainment Scotland Fund, which the Scottish Government set up in 2015/16 to close the poverty-related attainment gap. When this is excluded, real-terms spending increased by 0.7 per cent during the period, to just over £4.1 billion. The Scottish Government had put over £200 million of extra money into Covid-19 mitigation measures and education recovery by early January 2021.

Recommendations

The Scottish Government, councils and Education Scotland should work together to take forward the recommendations, where appropriate, within the context of a collaborative system and with lead responsibility as set out below.

The Scottish Government should:

- continue to lead the development of priorities for education recovery and improvement, building on the actions set out in the National Improvement Framework (NIF) for 2021, the Equity Audit and the forthcoming OECD review, being clear about anticipated outcomes and milestones
- work with stakeholders to develop and publish consistent and robust national data that reflects the ambitions of the national curriculum, national policy priorities such as health and wellbeing and confidence, and key priorities for Covid-19 recovery and improvement
- update the NIF to reflect data on these agreed outcomes and consider how to ensure that there is greater prominence on these broader outcome measures in public reporting and messaging, for example by inclusion in the NIF key indicators
- work with stakeholders to agree an approach to dealing with the challenges created by data disruption in 2020 and 2021 which will affect monitoring of progress in achieving policy ambitions relating to outcomes and the attainment gap
- ensure that future methods for targeting support to address inequalities reflect broader demographic issues, which are not well reflected in the Scottish Index of Multiple Deprivation (SIMD), and updated data on the economic impact of Covid-19 on communities.

Education Scotland should work with schools, councils and RICs to:

- understand the factors that cause variation in performance across schools and councils
- achieve greater consistency in applying the NIF drivers through a targeted response that reflects local priorities for improvement, with a focus on reducing inequalities
- ensure the successful innovation and learning from the Covid-19 response, such as the opportunities from using digital learning, informs future planning for improved outcomes for children and young people.

Councils should:

- work with schools, Regional Improvement Collaboratives, other policy teams and partners, for example in the third sector, to reduce variability in outcomes by more consistent application of the drivers of improvement set out in the NIF, by:
 - using data to understand trends in outcome measures over time and across different demographic groups

- using evidence-based quality-improvement approaches
- sharing learning and applying good practice across schools and councils
- helping schools to build up their data analytical, evaluation and qualityimprovement skills so they can make evidence-based decisions
- monitor the short- and longer-term impacts of Covid-19 (including the impact of remote learning) on local children's and young people's learning and wellbeing and take action when required to mitigate the effects and improve outcomes
- more effectively and consistently involve young people and parents in planning to improve outcomes and to inform the local response to Covid-19
- ensure third-sector organisations working with or representing children and young people are effectively involved in local planning to improve longerterm outcomes, and to deliver the local education response to Covid-19.

The Scottish Government, Education Scotland and councils should:

- continue to ensure a coordinated policy response within and across government (for example with health and children and families services) when planning to improve longer-term outcomes for children and young people and delivering the education recovery response to the equality impacts of Covid-19
- use the Equity Audit and other evidence to monitor the short- and longerterm impact of Covid-19 on children's and young people's learning and wellbeing, and to inform the development of local and national priorities and targeting of mitigating actions
- further promote the importance of the different pathways, qualifications and awards available to young people with parents, carers, politicians, and the media, to support wider public understanding of the importance of broader outcomes.

About this audit

- 1. In 2019, Audit Scotland carried out audit work to look at how effectively the Scottish Government, councils and their partners were improving outcomes for young people through school education. This work was paused in March 2020 because of the Covid-19 pandemic. It was restarted in October 2020 to look at the impact of Covid-19 on school education and the response taken by the Scottish Government, councils and their partners. This report draws together the key findings from these two pieces of work. We recognise that this is a fast-changing situation and this report only covers actions taken by the Scottish Government, councils and their partners up until early January 2021. We also recognise that the global Covid-19 pandemic has had a significant effect on education systems, children and young people and families across the world. The objectives of the initial and follow-up work are set out in the audit scopes on our website N and methodologies are outlined in Appendix 1. Methodology (page 52). This audit considered mainstream primary and secondary school education and is part of a body of audit work in this area (Exhibit 1, page 7).
- 2. We would like to thank members of the audit advisory group listed in Appendix 2. Advisory group (page 55), and also members of the Inform 100 youth panel who worked with us throughout the audit.

Exhibit 1

Related audit work on outcomes for children and young people

This report is part of a wider programme of audit work.

Previous reports



Looks at how efficiently and effectively councils are using their resources to maximise pupils' achievement in schools



Children and young people's mental health, 2018 🖭

Looks at how effectively children and young people's mental health services are delivered and funded across scotland



Early learning and childcare, 2018 (1), and follow-up report, 2020 🕙

Looks at the expansion in funded early learning and childcare



Improving outcomes for young people through school education



Potential areas for future audit work

Progress towards achieving targets to reduce child poverty, including mitigating the impact of Covid-19 The effectiveness of actions to improve outcomes for young people with additional support needs and to mitigate the impact of Covid-19

Action taken in response to the findings of the Independent Care Review to improve outcomes for care-experienced children and young people

The cost and impact of the expansion in funded early learning and childcare

Further work on school education, following up on the themes and recommendations in this report

Source: Audit Scotland

Background

- 3. School education is fundamental to ensuring positive long-term outcomes for young people and it impacts on Scotland's economy and society. It performs a key role in contributing to the 11 long-term outcomes set out in the Scottish Government's National Performance Framework (NPF). The Scottish Government is responsible for developing national policy and strategic direction. Its vision for education in Scotland is:
 - excellence through raising attainment: ensuring that every child achieves the highest standards in literacy and numeracy, as well as the knowledge and skills necessary to shape their future as successful learners, confident individuals, responsible citizens, and effective contributors
 - achieving equity: ensuring every child has the same opportunity to succeed, with a particular focus on closing the poverty-related attainment gap.²
- 4. The Scottish Government, in its strategic response to Covid-19, has designated keeping schools open a key priority.³ In March 2020, the Scottish Government took the decision to close all schools as a result of the Covid-19 pandemic. Councils provided hubs for the children of keyworkers and vulnerable children, but most learning was carried out remotely. Schools reopened after the summer holidays in August 2020 and closed again after the Christmas holidays (see the school education Covid-19 timeline
 on our website).
- 5. Scotland's 32 councils are responsible for local education policy, providing school education for every school-age child and improving outcomes. ⁴ They also have a statutory duty to reduce inequalities in outcomes for those pupils from a disadvantaged background. ⁵ Children normally spend seven years in primary school (P1-P7) and at least four years in secondary school (S1-S4). Pupils can then leave school at 16 or stay on for one or two more years (S5 and S6). In September 2020, there were 2,362 council-run primary and secondary schools teaching 694,911 pupils. In 2018/19, councils spent a total of around £4.3 billion providing primary and secondary school education, 28 per cent of their total revenue spending.⁷
- **6.** Education Scotland is the executive agency of the Scottish Government tasked with supporting quality and improvement in Scottish education. It carries out inspections and reviews of schools, colleges, councils and their partners, and works with teachers and other educators, schools, councils and Regional Improvement Collaboratives (RICs) to help them improve. Since Covid-19 emerged, Education Scotland has paused inspections and focused more on providing national and local support for schools, teachers, pupils and parents, for example with moving to remote learning.
- 7. In their Joint Agreement published in 2018, the Scottish Government and the Convention of Scottish Local Authorities (COSLA) set out that 'improving the education and life chances of our children and young people is the defining mission of our Scottish education system. Our shared ambition is to close the unacceptable gap in attainment between our least and most disadvantaged children and to raise attainment for all'. The Scottish Government has committed over £800 million to raise attainment and improve outcomes over the lifetime of this Parliament (2016 to 2021) through the Scottish Attainment Challenge (SAC). A further £128 million has been allocated for 2021/22.8 This is part of an ongoing programme of education reform.



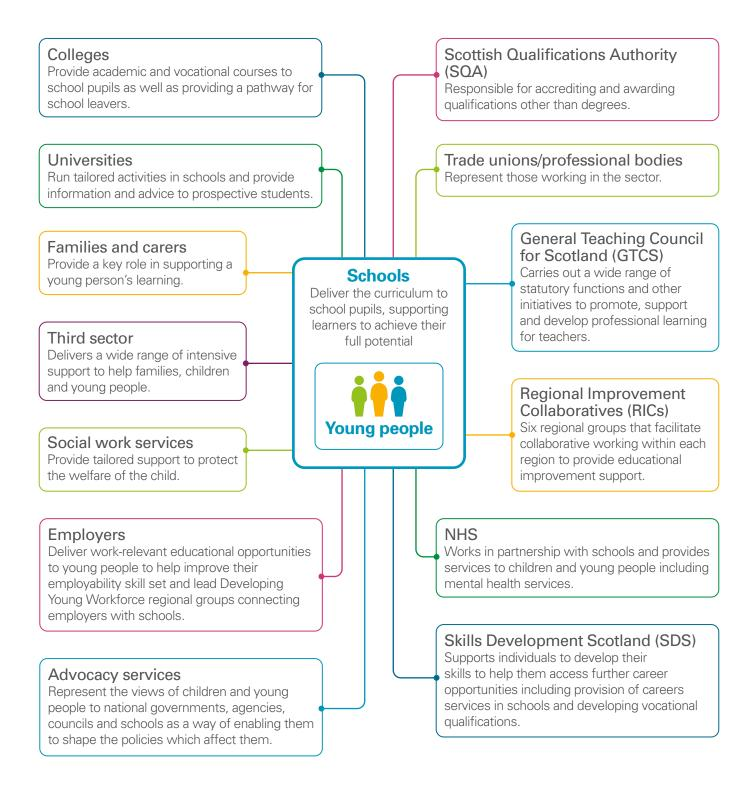
School education Covid-19 timeline 🕟

- 8. Other stakeholders play an important role in improving outcomes for young people through school education, working in partnership with the Scottish Government, Education Scotland, councils and schools (Exhibit 2, page 10).
- 9. Since lockdown started in March 2020, those working in education and their partners (the education sector) have worked hard in exceptional circumstances to help meet the needs of children and young people and their families. Leaders, teachers and others have had to make difficult decisions very quickly and with no previous experience to draw on. This has been, and continues to be, a very challenging period for children and young people, their families and people working in education. We recognise those challenges and the scale of the work and effort that everyone has put in. We also recognise that it is too early to draw conclusions on the impact of some of the decisions taken.

Exhibit 2

Role of other stakeholders in improving outcomes from school education

Many stakeholders work with schools to improve outcomes for young people through their school education.



Source: Audit Scotland

Outcomes

- 1 School education in Scotland is not just about exam results. It also aims to improve children's and young people's health and wellbeing and support wider outcomes such as life skills, apprenticeships and employment. The National Improvement Framework (NIF), which sets out the key priorities for education, is embedded across the education system and is recognised as central to driving improvement.
- 2 National policy and the national curriculum reflect the importance of health and wellbeing, different pathways and opportunities, and other broader outcomes. There has been an increase in the types of opportunities, awards and qualifications available to children and young people and an increase in the number awarded.
- 3 There is wide variation in performance across councils, including examples of worsening performance in some councils on some indicators. Up to 2018/19, most attainment measures, including performance in exams, had been improving at a national level, but the rate of improvement has been inconsistent across the different measures. The rate of improvement was much greater in the 2020 qualifications awarded to learners, based on teacher judgements rather than examinations.
- 4 Many young people have reported that their mental health has been affected by the impacts of the Covid-19 pandemic. There has been a welcome focus on supporting and monitoring wellbeing during the pandemic and this needs to continue. Prior to the pandemic, there was a lot of focus on improving and tracking

- attainment through the NIF key measures and less consistent and robust national data on some wider outcomes, such as health and wellbeing.
- Measurement of progress in achieving outcomes and the national priorities will be hampered by temporary gaps in data collection and disruption to data due to the impact of the Covid-19 pandemic, such as that caused by the changes in assessing qualifications in 2020 and 2021 as a result of the cancellation of exams. This creates risks relating to accountability.

School education contributes to a whole range of outcomes for children and young people

- 10. Improving outcomes from school education is a key tenet of Scottish Government policy, reflecting the importance of education to achieving wider social and economic outcomes for individuals, communities and the nation.
- 11. There is consensus across those involved in education in central and local government in Scotland and their partners that outcomes through school education are about more than examination results and include confidence, wellbeing, general life skills and work skills. There is also agreement that outcomes should be centred around the individual young person.
- 12. The National Improvement Framework (NIF) is the key plan that sets out the priorities for education. It is recognised and embedded across the education system as central to driving improvement. The NIF sets out four priorities:
 - improvement in attainment, particularly in literacy and numeracy
 - closing the attainment gap between the most and least disadvantaged children and young people
 - improvement in children and young people's health and wellbeing
 - improvement in employability skills and sustained, positive school-leaver destinations for all young people.9
- 13. The Scottish Government first published the NIF in 2016 and it has been updated annually since then. Schools, councils and the Scottish Government use it as the primary tool for driving improvement. It is used to support the development of local policies and plans to improve outcomes, and it plays a part in Education Scotland's approach to supporting RICs, councils and schools to improve.
- 14. School education is delivered in the context of Curriculum for Excellence (CfE), Scotland's national curriculum. This aims to put the young person at the centre of learning and help them gain the knowledge, skills and attributes for life in the 21st century by providing them with four capacities:
 - successful learners
 - confident individuals
 - responsible citizens
 - effective contributors.
- 15. The updated NIF, published in December 2020, revised the definition of excellence through raising attainment to better align with these four capacities and reflect broader outcomes. 11 In February 2020, the Scottish Government announced a review of CfE would be undertaken by the Organisation for Economic Co-operation and Development (OECD) and findings are due to be reported in June 2021.
- **16.** Young people themselves agree that outcomes are broader than exam performance. A survey of 1,731 secondary school pupils across Scotland found that the top three most important things they wanted to get out of their time at

school were: qualifications to get into college/university (51 per cent), skills to help get a job (47 per cent) and life skills (40 per cent). 22 Self-confidence was also rated as important, by 34 per cent increasing to 40 per cent among females. Our focus groups with primary and secondary pupils found that outcomes such as 'learning wider life skills', 'being happy and confident' and 'getting a good job', were also important.

17. Discussions with parent organisations and focus groups found that parents and carers also want pupils to achieve what they need at school to excel in life. This includes both academic achievement and being confident and happy individuals.

Commentary on education performance mainly focuses on attainment

18. Central and local government share an understanding of the policy approach that is focused on achieving broader outcomes with the young person at the centre of the system. However, many commentators and other interested parties tend to place greater emphasis on traditional outcome measures. Media messaging around exam performance is seen as unhelpful and dispiriting by pupils, teachers and councils as this represents only part of the picture. Focusing on exam performance is important but needs to be balanced by an understanding of wider outcomes and recognition of their value. An emphasis on measures of attainment in exams, while important, fails to recognise and promote the broader aims of CfE and value the wider achievements of young people.

The Scottish Government reports on a wide range of outcomes although the key measures focus more on attainment

- 19. The NIF brings together a range of information and data on the education system. It includes 11 key measures, seven of which relate to national qualifications and achievement of CfE levels in literacy and numeracy. These measures were agreed following external consultation and included in the NIF in 2018. 13
- **20.** There is less consistent and robust national data in the NIF on wider outcomes. such as wellbeing, that have been identified as key priorities. This makes it difficult to assess whether the Scottish Government is achieving the four key NIF priorities. The NIF includes some survey data and the Scottish Government is planning to introduce a new health and wellbeing census to provide better information. This has been planned since the NIF 2019 but was delayed because of the impact of Covid-19.14 The NIF also includes data on wider outcomes such as attainment of vocational qualifications. However, this is less comprehensive than the more traditional attainment measures and has less prominence as they are not key measures.
- **21.** This imbalance towards more traditional attainment in the NIF key measures. with less prominence on measures of wider outcomes, may not help the understanding of wider outcomes highlighted earlier (paragraph 18).
- 22. The Scottish Government also publishes a wide range of data and commentary on progress against the actions set out for the key drivers to support improved outcomes detailed in the NIF. We discuss these drivers in Working together to improve outcomes (page 34). The NIF states that progress against these drivers is expected to help lead to improved outcomes. 15

Secondary school pupils' top-rated outcomes from education include qualifications, skills for work, life skills and selfconfidence

Improvement in attainment in relation to exam performance and **CfE** was inconsistent before the pandemic, with large variation across councils

23. Improving attainment for all is central to the Scottish Government's education policy and this vision is shared by councils and other partners. Performance in exams and against CfE levels are important in improving attainment. However, there has been inconsistent improvement across a range of these indicators in recent years, and the poverty-related attainment gap is still wide. We discuss the gap further in Inequalities (page 25).

At a national level there has been improvement in performance across most indicators of exam performance in the senior phase (S4 to S6) and across CfE levels but there is wide variation across councils

- 24. Up to 2018/19, most measures of performance in exams and against CfE levels had been improving at a national level, but the rate of improvement has been inconsistent across indicators since 2013/14. We looked at a range of indicators reported nationally on the numbers of S4 to S6 pupils who leave school with awards for Scottish Credit and Qualifications Framework (SCQF) levels 4 to 7 (Exhibit A \infty on our website).
- 25. Based on these indicators, the largest improvements are in the proportion of school leavers achieving three or more awards at level six (Higher) which increased from 45.3 per cent in 2013/14 to 50.9 per cent in 2018/19, and the proportion achieving five or more awards at level 5 (National 5) which increased from 58.8 per cent to 64.3 per cent over the same period. The rate of improvement is less than four percentage points against most of the indicators we looked at. ¹⁶ A–C pass rates for awards at National 5, Higher and Advanced Higher increased in 2019/20, however these were based on teacher judgement and cannot be compared with previous years. ¹⁷ We discuss this further in paragraphs 30–31. The Scottish Government's national aim is to improve outcomes for all, but it has not set out by how much or by when.

More young people are also achieving other types of awards, in line with the aims of the national curriculum

- 26. The NIF states that the four capacities of CfE (paragraph 14) 'were designed to produce a more rounded education with broader achievements being recognised alongside academic attainment'. This highlights the importance of different pathways and opportunities being available to children and young people to best meet their needs. The percentage of school leavers achieving vocational qualifications has increased over this period, particularly at SCQF level 5 (equivalent to National 5). This has increased from 7.3 per cent of pupils leaving school with one or more passes at this level in 2013/14 to 17.1 per cent in 2018/19.18 In 2020, 26,970 skills-based awards at level 5 were also awarded including skills for work, personal development awards, national certificates, and national progression awards, up from 16,314 in 2014. We discuss these different pathways and opportunities further in paragraphs 45-49.
- 27. In 2019, we asked councils about the types of wider achievement awards offered in their schools. Of the 28 councils who responded, the number and type of awards varied from council to council, but almost all offer the Duke of Edinburgh's award. This award is not reflected in the Scottish Qualification Authority's (SQA) awards data as it is not accredited. More than 60 per cent of councils who responded also offer the John Muir Award, Saltire Award and Youth Scotland Awards.²⁰ In addition to the most popular awards, a wide variety of others are offered.²¹ These contribute to the wider experiences of young people.

There is large variation in trends in outcomes across councils

- 28. We have focused on four outcome indicators for more detailed analysis of the senior phase (Exhibit 3, page 17). These indicators are relevant for most young people and are generally indicative of trends in exam performance and CfE levels in councils across Scotland. Nine councils with the highest proportions of pupils living in the most deprived areas, based on the Scottish Index of Multiple Deprivation (SIMD) are classified as attainment challenge councils and receive additional funding from the Scottish Government through the Attainment Scotland Fund (ASF) which supports the Scottish Attainment Challenge.²² All councils also receive some additional ASF funding for individual schools or pupils.
- 29. The level of improvement across councils varies significantly, with performance declining against some indicators in some councils. Performance on all four indicators improved in 13 of the 32 councils and on three out of the four indicators in a further 12. For the indicator measuring the percentage of school leavers achieving one or more awards at level 5 or above, performance declined in 13 councils, four of which were attainment challenge councils. Falkirk was the most improved council in two of the four indicators. A range of factors can contribute to a council's performance and rate of improvement, and the NIF sets out key drivers for improvement. We discuss these further in Working together to improve outcomes (page 34). Councils face different pressures and challenges, for example due to their geography, levels of deprivation, staffing levels, funding levels and local priorities. These factors need to be considered when comparing performance across councils.

Performance in senior phase awards improved in 2020, based on teacher judgement, but cannot be compared with outcomes before Covid-19

- **30.** Measurement of progress in achieving outcomes and the national priorities will be hampered by temporary gaps in data collection and disruption to data due to Covid-19. When the exams were cancelled in 2020 because of the pandemic, the Deputy First Minister asked the SQA to develop an alternative certification model. This certification model was based on teacher judgement. The results were initially moderated by the SQA using a statistical algorithm that standardised teacher estimates based on the centre's recent attainment. However, the Scottish Government overturned that approach due to concerns about unfairness. Final results were based on teacher judgements although a small number of students who had results moderated upwards were allowed to keep a higher grade. The results in 2021 will also be based on teacher judgement and a quality assurance process, but no statistically based moderation process will be applied.²³
- 31. The SQA published revised attainment rate statistics on 31 August 2020. Attainment rates for graded national qualifications in 2020 were much higher than in previous years. Compared with 2019:
 - the National 5 attainment rate (A–C) increased by 10.8 percentage points from 78.2 per cent to 89.0 per cent
 - the Higher attainment rate (A–C) increased by 14.5 percentage points from 74.8 per cent to 89.3 per cent
 - the Advanced Higher attainment rate (A–C) increased by 13.7 percentage points from 79.4 per cent to 93.1 per cent.



Exhibit 3 National and local performance against a range of indicators in latest year available and change over time

All indicators show improvement at a national level, although there are large variations in local performance.

	Percentage of school leavers achieving 1 award or more at SCQF level 5 or better		Percentage of school leavers achieving 5 awards or more at SCQF level 5 or better	
Council	2018/19	% point change since 2013/14	2018/19	% point change since 2013/14
Aberdeen City	83.5	3.5	57.9	5.9
Aberdeenshire	86.8	4.0	64.8	7.2
Angus	82.5	-1.3	61.7	0.9
Argyll and Bute	88.1	2.6	67.5	8.3
Dumfries and Galloway	86.3	1.1	62.4	4.8
East Dunbartonshire	96.2	1.8	85.8	7.2
East Lothian	82.9	-0.8	63.3	4.0
East Renfrewshire	96.3	0.4	88.6	6.1
Edinburgh City	83.7	-0.5	64.1	3.3
Falkirk	86.5	2.4	67.9	10.5
Fife	81.5	-0.5	60.0	3.5
Highland	85.1	-0.3	62.5	3.1
Midlothian	82.5	2.8	58.4	3.5
Moray	85.3	-3.7	61.6	0.7
Orkney Islands	91.7	2.2	66.8	-3.7
Perth and Kinross	85.4	-0.7	64.1	1.9
Scottish Borders	84.9	1.8	63.9	0.7
Shetland Islands	Not available		72.9	8.5
South Ayrshire	88.0	0.4	70.6	9.4
South Lanarkshire	84.3	2.6	64.9	8.5
Stirling	86.0	-1.6	72.3	9.1
West Lothian	86.1	0.9	72.1	8.2
Western Isles	88.9	-2.5	65.9	0.0
				Cont.

	Percentage of school leavers achieving 1 award or more at SCQF level 5 or better		Percentage of school leavers achieving 5 awards or more at SCQF level 5 or better		
Council	2018/19		nt change e 2013/14	2018/19	% point change since 2013/14
Attainment challenge councils:					
Clackmannanshire	78.8		-1.2	55.8	5.4
Dundee City	78.8		-1.3	55.6	5.4
East Ayrshire	80.0		-2.9	62.0	3.2
Glasgow City	83.2		2.7	57.8	8.1
Inverclyde	89.5		2.5	67.1	8.5
North Ayrshire	83.3		3.2	60.7	7.6
North Lanarkshire	84.4		-0.9	62.4	5.7
Renfrewshire	88.2		0.6	66.3	2.8
West Dunbartonshire	85.6		1.4	58.2	1.6
Scotland	85.1		0.7	64.3	5.5

	Percentage of 16–19 year olds participating in education, employment or training		Percentage of school leavers achieving literacy and numeracy at SCQF level 4	
Council	2019/20	% point change since 2015/16	2018/19	% point change since 2015/16
Aberdeen City	89.9	1.0	85.9	-2.0
Aberdeenshire	92.3	-0.9	90.7	-2.0
Angus	91.4	-0.2	89.0	-1.6
Argyll and Bute	94.1	-0.1	89.3	1.4
Dumfries and Galloway	91.9	1.3	89.3	1.9
East Dunbartonshire	96.1	0.5	97.3	1.7
East Lothian	94.5	3.9	88.9	0.8
East Renfrewshire	96.7	0.3	95.8	0.3
Edinburgh City	92.4	2.5	89.1	1.1
Falkirk	91.9	2.1	93.8	7.7
Fife	91.7	3.4	90.1	2.0
Highland	93.6	0.2	87.8	1.3
Midlothian	93.4	4.7	89.5	1.7
Moray	93.5	2.5	84.8	-2.1
Orkney Islands	94.7	0.6	89.1	-3.9
Perth and Kinross	94.8	2.0	89.4	4.9
Scottish Borders	94.5	3.1	89.9	1.0
Shetland Islands	96.8	-0.6	91.7	-2.1
South Ayrshire	91.4	0.5	91.4	-0.2
South Lanarkshire	92.7	2.3	88.2	1.0
Stirling	94.4	2.3	93.2	0.7
West Lothian	92.4	2.7	90.1	1.0
Western Isles	95.5	-0.3	88.1	-0.6
				Cont.

	Percentage of 16–19 year olds participating in education , employment or training		Percentage of school leavers achieving literacy and numeracy at SCQF level 4		
Council	2019/20	% point change since 2015/16	2018/19	% point change since 2015/16	
Attainment challenge councils:					
Clackmannanshire	89.3	1.1	83.9	1.1	
Dundee City	90.0	2.3	85.8	-0.2	
East Ayrshire	90.0	0.7	89.2	3.8	
Glasgow City	89.5	2.7	85.8	2.7	
Inverclyde	92.9	1.7	92.4	1.2	
North Ayrshire	90.6	0.7	88.2	0.7	
North Lanarkshire	90.7	1.4	87.1	0.6	
Renfrewshire	92.4	1.7	92.1	1.0	
West Dunbartonshire	90.2	1.8	88.9	4.5	
Scotland	92.1	1.7	89.3	1.2	

Notes: The percentage of school leavers achieving one or more award at level 5 is not available for Shetland due to small numbers. In senior phase there were changes to how achievement of literacy and numeracy was recognised which is why 2015/16 is the baseline. The participation measure was first published in 2015/16 and 2019/20 data was published in August 2020.



Sources: 1 award or more at level 5 or better - Summary statistics for attainment and initial leaver destinations, Scottish Government; School leavers with 5 or more awards at level 5 and level 4 literacy and numeracy - Insight Database, Scottish Government (We have used two separate sources for qualifications data due to data availability - these are not directly comparable. See methodology section for further details); Annual Participation measure – Skills Development Scotland.

32. The increase in pass rates means more young people were eligible for places at university. The Scottish Government gave a commitment that there would be 'provision for enough places in universities and colleges to ensure that no one is crowded out of a place they would otherwise have been awarded' and announced plans to fund additional student places.²⁴ The Rapid Review of National Qualifications also noted it had been reported that entrance grades for some courses had been inflated for 2021 as a consequence of more young people applying for courses.²⁵

Data collection on national performance for primary and early secondary pupils was cancelled in 2020 due to the pandemic. This will affect performance tracking over time.

33. In our previous school education report in 2014, we reported that performance measurement of primary school pupils was limited to the Scottish Survey of Literacy and Numeracy (SSLN). The SSLN was discontinued in 2017 and the Scottish Government developed new measures. These new measures of pupil performance at primary and early secondary school, based on teacher judgement, have been available since 2016/17. These show some improvements between 2016/17 and 2018/19, with variation across councils.²⁶ However, data was not collected in 2020 due to the Covid-19 pandemic, meaning there is no national data on trends in academic performance for these pupils.

The Covid-19 pandemic has had negative impacts on children and young people that could affect them across a range of outcomes

- **34.** The public health response to the Covid-19 pandemic meant that schools in Scotland were closed from 23 March 2020 until after the school holidays in August. This had an impact on children's and young people's learning, experiences and wellbeing, and could affect their outcomes in the longer term. The Children's Commissioner has also highlighted concerns about the impact on children's and young people's human rights. 27 After schools reopened, pupils continued to be affected by public health measures. Some were required to self-isolate and spend time away from school because they or a close contact had tested positive for Covid-19. Schools closed again in January 2021 for a period of remote teaching and learning. We discuss the support that schools, councils, Scottish Government and their partners provided to children and young people and their families in Working together to improve outcomes (page 34).
- **35.** This disruption to learning is likely to have an impact on the range of outcomes that young people should achieve through school education. Negative impacts identified by the Scottish Government include loss of learning and loss of school experiences such as interacting with their peers.²⁸ The pandemic has also impacted on the opportunities for young people to participate in some activities that contribute to those broader life skills and wider outcomes, such as work placements and Duke of Edinburgh's Awards.
- **36.** The cancellation of senior phase examinations in 2020 meant a period of significant challenge and uncertainty for young people. They reported confusion and anxiety over conflicting messages about how their grades would be calculated.²⁹ Some young people who initially achieved university places through clearing reported that they could not go back to their original course choices when grades were improved using teacher judgement.³⁰
- 37. This audit does not look specifically at outcomes for children and young people who need additional support for learning (ASL) or care-experienced children and young people. However, available research shows that Covid-19 has had additional detrimental impacts on these children and young people. For example, some parents and carers of children who need ASL have found it particularly challenging to support their learning at home, and care-experienced children and young people are more likely to face challenges with distance learning.³¹ A survey of over 1,000 children who were care experienced or on the edges of the care system by the mentoring charity MCR pathways found that 67 per cent reported feeling low, more anxious and stressed and 68 per cent did no schoolwork during the initial lockdown. 32
- 38. Covid-19 has affected children and young people in wider ways. Increased isolation, the impact of the economic downturn on their family/carer's financial situation, having family or friends experiencing illness or bereavement, increased stress in the home or domestic situation and increased risk of other adverse childhood experiences have all taken a toll.

Covid-19 has had a detrimental effect on children's and young people's mental health and wellbeing

39. Many young people have reported that their mental health and wellbeing has been affected by the impacts of the pandemic. A series of surveys carried out by the Children's Parliament found that the proportion of children who were able to cope and bounce back from adversity had declined over time. The proportion of respondents agreeing or strongly agreeing with the statement 'Even if I am having a difficult time, I feel I will be okay' fell from 72 per cent in April, to 70 per cent in May and 67 per cent in June. 33 The most recent survey showed no change over time for 12-14-year-old boys in those who agreed with the statement, but a fall from 62 per cent to 54 per cent in girls of the same age. 34

40. Some children and young people had a better experience. Findings from the Scottish Government's equity audit show that some children found it easier to learn remotely, especially if they had a good digital set-up and good parental engagement.35

Schools, councils and the Scottish Government have increased their focus on improving children's and young people's health and wellbeing following the impact of Covid-19

- 41. The Audit Scotland review of children's and young people's mental health found that support for mental health and wellbeing within schools varies. 36 The NIF recognises the importance of health and wellbeing to pupils' ability to learn. Prior to the Covid-19 pandemic, schools and councils were already putting a lot of work into improving children's and young people's health and wellbeing. We found many examples of how councils and schools are doing this, both as part of their core activity and through specific projects and posts funded by the Attainment Scotland Fund (ASF). The ASF includes Pupil Equity Funding (PEF) that has gone directly to schools and a number of PEF projects in schools aim to improve children's and young people's health and wellbeing. We discuss the ASF further in the next chapter.
- **42.** Those working in education are focusing on children's and young people's wellbeing as a key priority as the sector continues to deal with and recover from the impact of Covid-19. For example, the RICs have prioritised health and wellbeing in their recovery plans. The Scottish Government acknowledges that the mental health and wellbeing of children and young people, as well as that of parents and carers, has been negatively affected by the pandemic. 37
- 43. The Coronavirus (Covid-19): mental health transition and recovery plan, part of which is designed to specifically support children, young people and their carers, sets out a series of actions. These include ensuring all schools have access to a counselling service by the end of October 2020, providing a framework to support a whole school approach to mental health and wellbeing in the context of Covid-19, and developing a national policy to support children's and young people's mental health and wellbeing for all sectors of the children and families workforce by Autumn 2021. Ending of £15 million has been distributed amongst all councils to support the mental health and wellbeing of children, young people and their parents and carers.39
- 44. There has been a focus on supporting other aspects of wellbeing during the pandemic. For example, through the provision of free school meals for eligible children during lockdown, and in the Easter, summer and Christmas holidays.

There are more opportunities for young people to achieve wider outcomes, but there are challenges and Covid-19 has added to these

45. A number of other opportunities are available to pupils at schools through partnerships with colleges and employers, reflecting the ambitions in CfE. These include pupils achieving Foundation Apprenticeships and pupils studying







The proportion of children who were able to cope and bounce back from adversity declined over time, notably among 12-14 -year-old girls

for qualifications through courses at colleges. These alternative pathways are becoming more common for young people.

- 46. Foundation Apprenticeships are a work-based learning opportunity for secondary school pupils in the senior phase, usually lasting for two years. Students typically start their Foundation Apprenticeship in S5, working out of school in college or with a local employer. They can do this while studying for other qualifications at school.
- 47. The first cohort of Foundation Apprenticeships started in 2016. The number of people starting a Foundation Apprenticeship has increased almost tenfold, from 346 in the 2016 cohort to 3,445 in 2019. However, drop-out rates are high. However, drop-out rates are high.
- 48. The Scottish Government has said that it wants to achieve the change in the system necessary to embed Foundation Apprenticeships in the senior phase curriculum. Education Scotland will be reviewing the Foundation Apprenticeships programme with the aim of improving their delivery. 42
- 49. College as an alternative pathway for young people is becoming more common. The number of school pupils under 16 years of age attending college almost doubled between 2014/15 and 2019/20 (from 18,450 in 2014/15 to 35,801 in 2019/20). Pupils aged under 16 now make up 15 per cent of the student population compared with eight per cent in 2014/15.43
- **50.** Barriers to the provision of these different pathways include aligning school and college timetables, and transport difficulties, particularly in more rural areas. Aspects of the way colleges are funded can also create challenges. In most cases, courses undertaken by school pupils at college, such as Highers, are funded through core rather than additional funding. It is for colleges to work with their partners to assess demand from school and post-school learners and decide how best to allocate places and funding. Foundation Apprenticeships undertaken by school pupils are funded as additional activity, paid as pupils hit agreed milestones. This can be problematic when the drop-out rate is high.
- **51.** The focus by some commentators on exam qualifications being the perceived best outcome for young people, and the greater focus on academic attainment in key performance measures, can also mean that some young people do not get the same encouragement and support to pursue these alternative pathways. These issues have implications for ensuring that young people are pursuing a path that is best for them, which may not be an academic one, and for achieving the Scottish Government's skills ambitions.
- 52. There are risks that the economic downturn resulting from Covid-19 will affect the opportunities available to young people. Employers may not be able to offer the same apprenticeship and work placement opportunities, and colleges are facing financial pressures. 44 In addition, the economic situation is likely to reduce the number of jobs and other opportunities available to young people. 45 46 The Scottish Government is aiming to mitigate this through the introduction of the Young Person's Guarantee in September 2020. This guarantees that by September 2022 everyone in Scotland between the ages of 16 and 24 will have the opportunity, based on their own personal circumstances and ambitions, to go to university or college, or participate in an apprenticeship programme, training, work experience or a formal volunteering programme. 47

The number of school pupils under 16 years of age attending college almost doubled between 2014/15 and 2019/20

The Scottish Government, councils and their partners need to build on the work already undertaken to agree clear priorities for education recovery and improved outcomes after Covid-19

- 53. As we have previously highlighted, it is always important that national and local policy sets out what outcomes it intends to achieve for people, and that data and evidence are available to measure progress and take further action if needed. 48 It is now more important than ever that schools, councils and the Scottish Government are clear about:
 - the priorities for education recovery from the impact of the Covid-19 pandemic and how to improve outcomes beyond what was being achieved before
 - · what that means in terms of the anticipated outcomes for children and young people
 - how these outcomes will be measured, reported and acted on.
- **54.** They need to build on the actions set out in the NIF 2021, the policy alignment that is already in place across the education sector, the joint working, and the learning from how education has responded to the Covid-19 pandemic.
- **55.** The impact of Covid-19 has increased the focus on wider outcomes, particularly health and wellbeing. As the country recovers from the impact of Covid-19 and agrees its priorities for improvement there are opportunities for the Scottish Government and local government to do more to ensure that wider outcomes receive the same attention and prominence as exam performance as they work to address the negative impacts on children and young people.

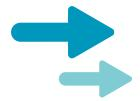
Inequalities

- 1 Nationally the poverty-related attainment gap between pupils living in the most and least deprived areas has narrowed across most NIF outcome indicators, but it remains wide. The gap is wider at higher levels of qualifications. The reduction in the poverty-related attainment gap is because the performance of pupils in the most deprived areas has improved more than the performance of those from the least deprived areas. Reducing the poverty-related attainment gap is a complex challenge and will take time but improvement needs to happen more quickly.
- 2 Measurement of progress to reduce the poverty-related attainment gap will be affected by temporary disruption to data, for example caused by changes to the assessment process as a result of exam cancellations.
- 3 The effects of Covid-19, including the economic impacts and the public health measures which have been put in place, are likely to increase levels of inequality experienced by children and young people. During the pandemic there has been variation in the learning experience of children and young people, and there is a risk that this will exacerbate the poverty-related attainment gap.
- 4 The impact of Covid-19 on outcomes for children and young people is influenced by their circumstances including their experience of poverty and deprivation. Pupils living in very challenging circumstances have been most affected by the impact of school closures. These pupils were particularly affected by access to digital resources. The Scottish Government and its partners have taken action to address the digital gap, but it has taken time to implement these measures.

- The Scottish Government, councils and their partners recognise that addressing inequalities must be at the core of plans for education recovery and beyond.
- Future efforts to tackle the poverty-related attainment gap, including the targeting of funds, should take account of the impact of Covid-19 on the scale and spread of poverty, and address the limitations of the current approach to targeting based on SIMD.

The gap in attainment between pupils in the most and least deprived communities has reduced in recent years but remains wide

- **56.** The Scottish Government defines the poverty-related attainment gap as the difference in attainment between pupils living in the most deprived and least deprived areas, with level of deprivation being based on SIMD quintiles. An individual's SIMD status is based on where they live, with those who live in the 20 per cent of areas with the highest deprivation recorded as being in the most deprived quintile.
- **57.** Nationally, the poverty-related attainment gap has narrowed slightly across most indicators in recent years, mainly because the performance of those from the most deprived SIMD quintile has improved at a faster rate. For example, the gap in school leavers achieving five or more awards at level 5 narrowed by 5.4 percentage points between 2013/14 and 2018/19 (Exhibit B N on our website). Leavers from the most deprived quintile improved by 8.4 percentage points and leavers from the least deprived quintile improved by 3.0 percentage points. 49 Across all the indicators we looked at relating to the senior phase there is a gap between pupils from the least deprived and most deprived areas (Exhibit C No on our website). This gap is wider at higher levels of award:
 - In 2018/19, 94.0 per cent of pupils from the least deprived areas achieved five or more awards at level 4, compared to 76.1 per cent of pupils from the most deprived areas – a gap of 18.0 percentage points.
 - In 2018/19, the proportion of school leavers achieving five or more awards at level 5 was 82.7 per cent for pupils from the least deprived areas, compared to 46.5 per cent for school leavers from the most deprived areas – a gap of 36.2 percentage points.
- **58.** Deprivation alone does not account for all variation in council performance (Exhibit 4, page 28). For school leavers from the most deprived areas who achieved five or more awards at level 5 in 2018/19, performance across councils ranged from 26.5 per cent to 71.5 per cent. In the case of school leavers from the least deprived areas, performance ranged from 72.7 per cent to 93.6 per cent.
- 59. Between 2014/15 and 2018/19 the poverty-related attainment gap in the percentage of school leavers achieving five or more awards at level 5 narrowed in most councils, although it increased in ten (Exhibit D N on our website).
- 60. The poverty-related attainment gap, in terms of expected levels of literacy and numeracy, is also evident at primary school level and early secondary school level, and is reducing only slightly- (Exhibit E \infty on our website).
- 61. Exam awards in 2020 showed a narrowing of the attainment gap, but awards were based on teacher judgements and are not directly comparable with those of previous years.

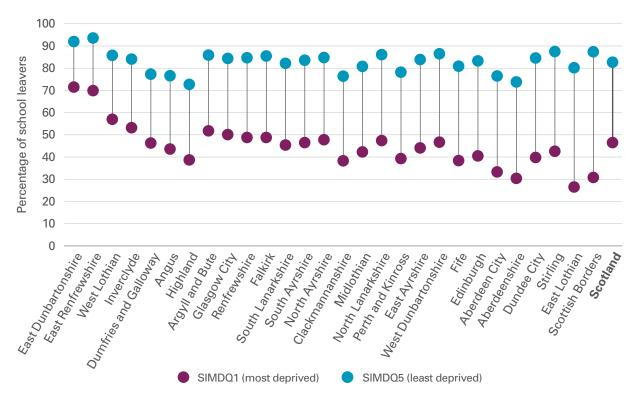


Nationally, the poverty-related attainment gap has narrowed slightly, mainly because the performance of those from the most deprived SIMD quintile has improved at a faster rate

Exhibit 4

Gap between most deprived and least deprived pupils in percentage of school leavers achieving five or more awards at level 5 2018/19

The gap between SIMD Quintile 5 (least deprived) and SIMD Quintile 1 (most deprived) is evident at a local level, with some councils reporting much bigger gaps than others.





Source: Insight. Due to small numbers this analysis does not include Moray, Western Isles, Orkney and Shetland.

- 62. Based on the alternative assessment model for National 5, Higher and Advanced Higher awards in 2020, the increase in pass rates was greater for pupils from the most deprived areas than for pupils from the least deprived areas:
 - At National 5 the attainment gap measured by pass rate decreased from 17.1 percentage points to 7.8 percentage points.
 - At Higher it decreased from 16.4 percentage points to 6.4 percentage points.
 - At Advanced Higher it decreased from 13.6 percentage points to 2.7 percentage points.⁵⁰

Reducing the poverty-related attainment gap is a complex challenge and will take time but improvement needs to happen more quickly

63. The Scottish Government committed to reducing the poverty-related attainment gap over the lifetime of this parliament (2016-2021). There is broad recognition among Scottish Government, Education Scotland, councils and schools that the complexity of contributory factors means that it will take time to significantly reduce the poverty-related attainment gap. The 2018 NIF Plan identified stretch aims for the NIF indicators, for each SIMD quintile. The latest NIF Plan states that none of the measures are currently narrowing to the extent shown by the stretch aims. ⁵¹ The Scottish Government has explicitly said that stretch aims are not targets, but challenging ambitions. Improvement will need to happen more quickly if substantial inroads are to be made in reducing the gap, particularly in view of the unequal effects of Covid-19.

The Scottish Attainment Challenge and Attainment Scotland Fund are important elements of the drive to reduce the poverty-related attainment gap

- **64.** The Scottish Government launched the Scottish Attainment Challenge (SAC) in 2015, supported by the Attainment Scotland Fund (ASF). This funding is intended to tackle the poverty-related attainment gap over the course of this parliament, with further funding announced for 2021/22. £488 million of the ASF funding was for the Pupil Equity Fund (PEF) between 2017/18 and 2020/21, with this money going directly to schools based on the number of pupils eligible for free school meals.⁵²
- 65. Nine councils with the highest levels of deprivation based on SIMD received £212 million funding through the ASF, and a further £36 million was allocated to schools with high levels of deprivation across all council areas. The remainder was allocated to national programmes (£39 million) and specific targeting for careexperienced children and young people (£29 million). After the initial closure of schools in March 2020, the Scottish Government issued guidance to councils that use of the ASF could be more flexible, citing examples where funding had been already used to provide digital devices, books and other learning material, transport for children to attend school hubs and supporting home-school link workers to maintain contact with children.⁵³

Councils and schools are using the Attainment Scotland Fund in different ways in response to local needs. There is more scope for sustained improvement where the approach is one that aims to develop and embed practice

- **66.** Most ASF funding is being spent on staffing; programmes focused on transitions between different stages of education, such as from primary to secondary; literacy and numeracy; teaching methods; quality of teaching and leadership; and wellbeing and nutrition.
- 67. In some cases, councils and schools are funding specific activities, for example programmes to offset the impact of poverty by reducing the cost of the school day to families (such as paying for equipment and trips) so that all learners have the same opportunities. Schools and councils have also employed or contracted additional specialist support such as family link workers and speech and language therapists. Councils told us it would be difficult to pay for this extra support without the additional funding.
- 68. Other uses of the fund have the potential to be more sustainable in the longer term, such as those where funding has been used to improve teaching expertise and practice and this can be embedded within the school or local education system. In 2017 and 2018. Education Scotland carried out inspections of all nine attainment challenge councils to assess their progress. 54 They highlighted sustainability as a concern, particularly given the temporary nature of ASF funding. The inspections also noted the need to integrate ASF-funded activity with core services to add value.



f736 million from the ASF has been allocated to schools and councils since 2015

Headteachers believe the Attainment Scotland Fund is making a difference for pupils. However, it is too early to see evidence of its long-term impact on outcomes, and performance data on attainment does not indicate improvement across all indicators and all councils

- **69.** It is hard to identify the long-term impact of SAC and the ASF on outcomes at this stage as it will take time for changes to filter through. Performance data suggests that the impact of the funding on attainment is limited so far. However, case studies, school reports and evidence from the third interim evaluation of the ASF, published in October 2020, indicate that it is making a difference for pupils. A survey of headteachers in the latest evaluation found:
 - 91 per cent of headteachers reported they have seen an improvement in closing the poverty-related attainment gap as a result of the ASF approaches, an increase of 13 percentage points since 2017
 - 98 per cent of headteachers expected to see improvement in closing the gap in the following five years
 - headteachers most likely to report an improvement in closing the gap were those that had a seen a change in culture or ethos and where there was improved understanding of the barriers faced by pupils and families
 - headteachers who felt confident using evidence to inform their approach were also most likely to report an improvement in closing the gap.⁵⁵
- 70. Schools and councils are getting better at identifying needs, reviewing what works, and determining the impact on closing the poverty-related attainment gap. They are being supported in this by RICs and Education Scotland. There is scope to achieve greater consistency and impact across the system through evaluation and transfer of learning.
- 71. The 2017 and 2018 Education Scotland inspections of the challenge councils found that there was progress across all councils, with excellent progress in Glasgow City and Renfrewshire. ⁵⁶ In the majority of attainment challenge councils, data is being used effectively to inform all aspects of the work of the SAC and senior officers make good use of data to support and challenge their schools.
- 72. Given the level of resource that has been targeted through the ASF and the slow rate of improvement in attainment, if the ASF continues in some form beyond the current funding period the Scottish Government needs to be clearer about the anticipated pace of change, identify and measure against appropriate milestones, and consider the lessons about what works in determining how funding is directed.

The way that ASF funding has been targeted does not fully capture pupils living in poverty. The economic consequences of Covid-19 require a fresh assessment of the criteria for targeting poverty-related funds

73. There is a perception among some non-attainment challenge councils that the provision of higher levels of ASF funding to the nine attainment challenge councils is having a negative effect on those in the middle who may have a lot of pupils experiencing challenges related to deprivation, but do not receive additional money from this part of the programme.

98 per cent of headteachers expected to see improvement in closing the poverty-related attainment gap in the following five years

- 74. The methodology behind how the Scottish Government targeted SAC does not fully reflect broader demographic issues, for example adequately taking account of rural poverty and the costs of delivering education in remote communities. Nor does it reflect isolated deprivation in more affluent areas, or councils with high numbers of pupils in deprived areas but proportionately less, compared with some attainment challenge councils with smaller populations.
- 75. Covid-19 has had, and will continue to have, a detrimental impact on unemployment, the labour market and poverty. It may also lead to a corresponding change in the distribution of people living in poverty. These factors will have implications for how support is targeted, including how pupils are identified and supported quickly. It also raises questions about the scale and duration of targeted funding that will be necessary. The Scottish Government is considering this as it develops the next version of the SAC.

The effects of Covid-19 are likely to increase levels of inequality experienced by children and young people

- 76. The impact of Covid-19 on outcomes for children and young people is influenced by their circumstances including their experience of poverty and deprivation both before the onset of the pandemic and since.
- 77. Economic impacts and public health measures are likely to increase inequality as more people become unemployed or experience reduced income, with a resulting rise in child poverty.⁵⁷ In a survey of teachers, there were significant differences in the answers to questions from teachers working in the most and least deprived areas; 57 per cent of teachers working in the most deprived areas expected more students to be malnourished as a result of school closures due to Covid-19, compared to three per cent of those working in the least deprived areas.⁵⁸ A survey of young people of colour carried out during lockdown reported that 45 per cent of respondents felt they had fewer opportunities than their white counterparts before the pandemic and that this has been exacerbated. Two-thirds of respondents thought that compared with their white counterparts their education was at greater risk as a consequence of Covid-19.59

At different stages of the pandemic there has been variation in the learning experience of children and young people which is likely to increase the poverty-related attainment gap

- 78. During the first lockdown (March June 2020), young people from disadvantaged backgrounds experienced difficulties in learning due to factors such as lack of access to IT and suitable workspaces, and caring responsibilities.
- 79. The level of support available from families also influenced the take-up of home learning. Access to devices and broadband was a significant inhibitor, as was parental knowledge and understanding of the various platforms used by schools. The Children's Commissioner stated that families reported many problems in relation to digital access including lack of devices, only having phones to access the internet, and not having access to Wi-Fi. 60 Among teachers, 57 per cent thought that having poor or no internet was a barrier to home learning and 64 per cent said that having no access to technology was a barrier to home learning.⁶¹
- 80. Two-thirds of teachers (and 78.3 per cent of heads and deputes) said that their students' challenging home circumstances including illness, financial problems, limited access to food and domestic abuse were a barrier to home learning.⁶² In the same survey, 61 per cent of teachers thought that low student participation

Two-thirds of teachers said that their students' challenging home circumstances were a barrier to home learning

was a barrier to delivering home learning.⁶³ Most teachers said their highest attaining students were engaging with online learning better than their lowest attaining students. Teachers also thought that their lowest attaining students' learning would suffer more from the lack of contact with other students compared to their highest attaining students. ⁶⁴ During lockdown, books and materials were delivered to vulnerable families and some schools were not only delivering schoolwork to children's homes, but also food and clothing.

- 81. Between schools returning in August 2020 and closing again in January 2021, young people from more disadvantaged areas have had a higher percentage of Covid-19-related absences than those from areas with less disadvantage. When schools initially reopened the distribution of Covid-19-related absences was more even, differing between areas by at most 0.2 per cent. In the months since, there have been times when the most disadvantaged areas have had more than double the percentage of absences due to Covid-19-related reasons than the least disadvantaged areas. In mid-November, for example, the absence rate in the least disadvantaged areas was around 3.2 per cent compared with 6.6 per cent in the most disadvantaged areas. 65 The variation in absence rates could affect the poverty-related attainment gap and was part of the rationale for the decision to halt the diet of exams in 2021, in the interests of equity and fairness. 66
- 82. Digital exclusion has been identified by the Children and Young People's Commissioner Scotland as a significant risk in exacerbating existing inequalities.⁶⁷ The Scottish Government has invested £25 million in reducing the number of children and young people digitally excluded. 68 However, there are still people and communities that do not have access to an affordable or reliable internet connection. Good internet connectivity is a challenge for some councils, particularly in rural areas. 69
- 83. The Scottish Government and its partners have taken action to reduce digital exclusion, and we recognise the challenges and scale of the endeavour, however, the response has taken some time to fully implement. At December 2020 over 58,000 devices had been provided to learners, against an original target of 70,000, and 10,000 internet connections had been provided.
- 84. During the first lockdown and subsequently while self-isolating, pupils' experiences of remote learning and teaching have been variable, with different approaches and levels of provision across the country, councils and schools.
- 85. Due to the timing of the audit work, we have not looked at remote learning in the second lockdown.

The education sector recognises that addressing inequalities has to be at the core of the longer-term plans for education recovery, improvement and achievement of outcomes

86. The latest version of the NIF continues to stress the importance of achieving equity with a particular focus on closing the attainment gap as a key priority for the Scottish Government. The NIF outlines actions the Scottish Government has taken to reduce the effect of the Covid-19 pandemic on the attainment gap including funding extra teaching and support staff, and providing free school meals during the school holidays and digital support for disadvantaged pupils. Spending on education (page 42) looks at this extra funding in more detail.



At December 2020 over 58,000 devices and 10,000 internet connections had been provided

- 87. The Scottish Government, councils and their partners need to fully understand the impact of Covid-19 on all young people and gather the relevant data if they are to support the development of appropriate responses. The Scottish Government published an equity audit in early 2021. The audit aimed to understand the impact on children from disadvantaged backgrounds. The report identified five key areas to focus on for accelerating recovery:
 - health and wellbeing support
 - digital infrastructure and connectivity
 - support to parents and families
 - teaching provision and quality of learning
 - support for teachers and wider workforce.
- 88. The Scottish Government plans to use the evidence from the equity audit, alongside the most recent published NIF, the report from the International Council of Education Advisors, and the five-year impact report on the SAC (yet to be published) to continue to support learning and reduce inequality, including in its development of plans to replace the SAC which ends in 2021. 71

Working together to improve outcomes

- 1 Before the Covid-19 pandemic, schools, councils and Regional Improvement Collaboratives (RICs) were already working together constructively and with the Scottish Government and Education Scotland around a shared vision of improving education outcomes.
- 2 This strong foundation helped in the delivery of a rapid and nationally coordinated response to the pandemic, in exceptionally challenging circumstances. The Covid-19 Education Recovery Group (CERG) is a particularly good example of effective joint working during this time. Collaboration between councils in their response to the pandemic was strong, particularly through Directors of Education in their involvement with the CERG and the Association of Directors of Education (ADES), their professional network.
- 3 The RICs are still developing and have the potential to be key drivers of improvement provided that they have broad local engagement and that they add value to what is already happening in councils and schools.
- 4 Empowering pupils, parents and teachers is an important part of the recent education reforms. Those involved in education recognised that the initial response to the pandemic needed to be centrally controlled and consistent, while still allowing schools and councils to decide how best to support local pupils. Teachers, schools, pupils and parents working together will be key to a successful recovery.

- At the start of the pandemic there was a shift to remote learning, and support for this was provided nationally. There was, however, significant local variation in the delivery and take-up of remote learning during the first lockdown.
- The approach to parental and pupil engagement varies to take account of local circumstances and the level of priority it is given by schools and councils. There is scope for the Scottish Government and councils to be more proactive in communicating with children and young people about how their views have been taken into account in the decision-making process.

The education sector was working well together before Covid-19 with an agreed approach on delivering education reform

- 89. Before the pandemic, schools, councils and RICs were already working constructively with each other and with the Scottish Government and Education Scotland around a shared vision of improving education outcomes. This alignment was reflected in how the NIF priorities and drivers for improvement are used in education planning (paragraphs 12 and 95).
- 90. The Joint Agreement between the Scottish Government and COSLA reached in 2018 set out a mutually agreed approach to delivering education reforms and a shared commitment to empower schools by moving more decision-making and responsibility to local level.⁷² It also recognises the part played by 'strong leadership, collaborative working and clarity of purpose at all layers of the system and the notion of the empowered school within a collaborative community'.
- 91. Since the publication of the Joint Agreement, the Scottish Government, Education Scotland, COSLA, ADES and a range of stakeholders have worked together to develop draft guidance on how to move towards a more empowered system of more local decision-making in collaboration. 73
- **92.** The education reforms have introduced change into the Scottish system by creating RICs and promoting local empowerment. The bodies involved in planning, delivering and improving school education are making progress in implementing the reforms though it is too early to judge their impact on outcomes.
- 93. The RICs are still developing and have the potential to be key drivers of improvement provided that they have broad local engagement with councils, schools and other partners, such as third sector organisations and employers, and that they add value to what is already happening to improve education outcomes. Early concerns that RICs could encroach upon the role of councils in delivering education outcomes have diminished and stakeholders are clear that local accountability for improving outcomes remains with councils.
- **94.** The School Empowerment Group, which includes representation from across the sector, published a draft evaluation strategy setting out how school empowerment will be evaluated, but this does not focus on outcomes or set out its relationship with the NIF indicators. The aims of the strategy are concerned with assessing stakeholder engagement and understanding how well the empowerment agenda is embedded across the system, and what is and is not working well in moving towards empowerment.

Councils, schools and others are working together using the six drivers in the National Improvement Framework to improve outcomes

- 95. Schools, councils, RICs and Education Scotland are carrying out quality improvement through multiple channels. They are working to improve outcomes by taking action and making progress nationally and locally in relation to the six drivers of improvement set out in the NIF:
 - teacher professionalism
 - parental engagement
 - leadership in schools

- continuous improvement in education
- assessing children's progress to ensure actions are improving outcomes
- using performance information to understand what contributes to a successful education system and how it is improving.
- **96.** The strong link between the quality of teaching and outcomes for young people is reflected in the NIF drivers and actions to improve teacher professionalism and leadership. The NIF drivers also reflect the importance of schools and councils making good use of data to drive forward improvement planning. Since the Accounts Commission report in 2014, more data is available to allow schools and councils to look at where improvement is needed. We saw examples of detailed analysis of this data by schools and councils leading to them targeting interventions and approaches at specific pupils or groups of pupils.
- 97. The Scottish Government, Education Scotland, teaching unions, headteacher associations, councils and parents and carers groups, have developed draft guidance on Empowering Teachers and Practitioners. Our discussions with teacher organisations and teacher and head-teacher focus groups in 2019 found that teachers already felt empowered to utilise their professional skills to make the best decisions for the pupils they are teaching.
- 98. Councils and schools are increasingly using an evidence-based approach to support improvement. For example, schools and councils have stopped or amended programmes or initiatives funded by the Attainment Scotland Fund where they are showing insufficient impact on outcomes.

Joint working has strengthened throughout the pandemic with the Covid-19 Education Recovery Group (CERG) working well

- 99. The strong foundation of good joint working helped education stakeholders to work well together to deliver a rapid and nationally coordinated response to the pandemic in exceptionally challenging circumstances. All parts of the system had to work together and at pace to put in place remote learning for pupils when the schools closed and to safeguard children and young people. The scale of the challenge should not be under-estimated, and we commend the sector for its response.
- 100. Stakeholders recognised that the initial response to the pandemic needed to be centrally controlled and consistent. As a result, there was less of a focus on local empowerment although schools, councils and teachers still took decisions locally about how to support pupils. Guidance that was issued by the Scottish Government was often developed in partnership with directors of education and other local representatives involved in the CERG and its workstreams.
- 101. The CERG is a particularly good example of effective joint working during the pandemic. Jointly chaired by the Cabinet Secretary for Education and Skills and the COSLA Children and Young People spokesperson, the group provides leadership and advice to ministers and council leaders in order to develop the strategic response to recovery. The group's membership includes representatives of the Scottish Government, COSLA, parent bodies, councils, professional bodies and trades unions. Its ten workstreams address a wide range of immediate, practical and operational issues, and longer-term impacts of the pandemic. Examples include workforce support, supporting learners from disadvantaged backgrounds and curriculum and assessment. The group met frequently from



Councils and schools are increasingly using an evidencebased approach to support improvement April 2020, advising leaders at a fast pace in a rapidly changing environment and producing national guidance for schools, teachers, parents and pupils.

- 102. A sub-group of the Scottish Government Covid-19 Advisory Group was also created for education and children's issues. This provided advice and guidance to policy teams and ministers, particularly around the safe reopening of schools.
- 103. The CERG was not part of the process for all decisions. For example, the Scottish Government's final decision to reopen schools after the summer holidays in August 2020 was not discussed with the CERG in advance and represented a significant change in plan with little notice.

Improving outcomes for children and young people through school education requires the contribution of wider stakeholders

- **104.** Wider stakeholders also have a role to play in improving outcomes for children and young people through school education (Exhibit 2, page 10). Health, social work and the third sector provide vital services for children and young people to support them in their education for example through youth support workers or mental health services.
- 105. At a strategic level in addition to the CERG, a COVID-19 Children and Families Collective Leadership Group was established in May 2020 and is chaired by the Scottish Government's Chief Social Work Adviser and SOLACE Children and Families Lead. The group involves partners from health, social work and the third sector and considers the needs of vulnerable children and families and the support that is required. There is scope to build on this cross-sector working in the future.

Collaboration between councils in their response to the pandemic was strong

- 106. There was a key role for councils' Directors of Education in responding to the pandemic. Collaboration through the Directors of Education was strong, both through their role on the CERG and as a professional network through the Association of Directors of Education (ADES). This group moved to meeting every week from previously meeting every six months, aiding governance and collaboration.
- **107.** All RICs developed recovery plans which reprioritised workstreams, with particular prominence given to health and wellbeing, practitioner networks, professional development and the use of digital technology. The West Partnership, for example, developed the West OS, an online library of recorded learning episodes which is part of the resources now available to all schools and learners across Scotland.

There was significant local variation in delivery and take-up of remote learning and teaching

108. When schools closed in March 2020, schools, teachers and councils moved quickly to providing remote learning. Education Scotland supported this shift nationally, making resources available online through GLOW, the national digital platform for remote learning. Councils and schools were also able to use and provide other online resources. The provision varied across schools, teachers and subjects, with pupils using a range of different digital tools. There was also wide variation in the extent to which pupils had access to face-to-face teaching from a teacher. The Children's Commissioner and parents' groups, have raised concerns

about the variation in the resources to support remote learning and teaching during the initial school closures, for example inconsistent use of GLOW, the ability of teachers to engage online and access to devices. 76 77

109. Working in partnership, Education Scotland, councils and RICs have developed more comprehensive and coordinated national resources and support. This National e-Learning Offer is for practitioners planning and preparing remote or blended e-learning opportunities for children and young people. Part of this is delivered through e-Sgoil (initially developed by Western Isles Council) to provide live, interactive lessons for pupils in senior phase and broad general education, along with study support in a range of qualifications. The National e-Learning Offer also uses recorded content led by the West Partnership, and materials identified by teacher networks and organised by Education Scotland that senior pupils can use themselves to support their learning in a range of national qualifications.

110. The shift to digital learning was a huge change for pupils, parents and teachers. Pupils faced a number of challenges, including access to the digital technology and connectivity they needed to use resources and having the space, time and mental capacity to engage with remote learning at a very difficult and unsettling time. Research by the EIS teaching union in May 2020 found that 61 per cent of teachers thought that low student participation was a barrier to delivering home learning, which highlights the challenge of keeping students engaged in their learning when working remotely. 28 We comment further in Inequalities (page 25) on the unequal impact of these difficulties on some pupils.

111. In June 2020, councils prepared plans for blended learning for the 2020/21 school year with the expectation that pupils would be in school part of the time and have remote learning the rest of the time because of the public health measures that were necessary. However, these moved to contingency plans when the decision was taken by the Scottish Government to open schools fully in August 2020. Since then, evidence submitted by Education Scotland to the Scottish Government in November 2020 showed that 30 out of 31 responding councils had implemented contingency plans for remote learning since schools returned in August 2020.79 The extent to which these plans were used was low in almost all councils and where they were used, it was to support pupils who were unable to attend school because of the effects of the pandemic. Most councils reported a medium or high level of confidence that learners could continue to engage with and be supported by their teachers during periods of remote learning.

112. Education Scotland is providing support for teachers in delivering digitally, including providing online events on digital skills. The CERG Workforce Support workstream developed a range of materials to support staff, including online training and professional development. It has also shared learning and best practice, for example through the weekly Scotland Learns Practitioner newsletter, and helped provide peer support for teachers through initiatives such as 'Big Blethers', informal online gatherings for teachers across the country.

113. The Covid-19 response has highlighted the potential benefits of digital learning alongside in-person teaching. Some children, for example those who need ASL and those with autism spectrum disorder (ASD), struggle to cope with school full time. Some of these children found the remote learning during lockdown a relief from some of the stress and sensory overload of school. These children may benefit from a blended learning model in the future. 80 The Scottish Government, Education Scotland and councils intend to look further at the potential of the national remote learning offer beyond the pandemic.



Partnership working has led to more coordinated national resources and support for practitioners in planning and preparing remote or blended e-learning

Covid-19 has had a significant impact on school teachers

114. There have been concerns among teachers about their safety, for example about the effectiveness of risk mitigations put in place in schools, although many expressed support for schools remaining open. For many teachers this has put a strain on their wellbeing and mental health.81

115. Through the CERG Workforce Support workstream a package of measures was put in place to support school staff in dealing with additional pressures from the pandemic including:

- mental health support for staff
- coaching and mentoring for teachers
- increased support for post-probation teachers.

116. From September to December 2020, teacher absence for Covid-19 related reasons fluctuated between just over 1.500 teacher absences (approximately 2.8 per cent of all teachers) to over 2,600 (around 5 per cent).82

117. Teacher surveys have shown a mixed view of how well they have been engaged and empowered during the pandemic. 83 Among teachers, 67.5 per cent thought their school had given them the freedom to tailor learning to their students and this rose to 86.7 per cent among heads and deputes. However, only a third of teachers agreed/strongly agreed that they felt well informed about Covid-19 measures and their impact on education.84

Councils and schools have an increasing focus on engagement with parents and pupils to drive forward improvement but the extent to which this engagement is meaningful varies. There are opportunities to build on the examples of increased parental engagement that emerged during lockdown

- 118. An empowered system demands increased levels of engagement with young people and parents to improve outcomes. The Scottish Government published a national action plan on parental involvement in August 2018.85 To determine whether the action plan is having its intended impact, the Scottish Government carried out a census of parents in 2019.86 The results showed some evidence of positive engagement between schools and parents, with room for improvement in involving parents in decision making earlier.87
- 119. At council and school level the approach to parental engagement varies depending on local needs and circumstances. Challenges exist, for example some parents are highly engaged and others less so, for various reasons. Some schools are trying to support the involvement of less engaged parents, through interventions such as providing food, childcare for younger siblings, translators, or practical activities during meetings. There is also a recognition by schools, councils and parent bodies that parent councils need to be more representative of the whole student parent population.
- 120. During lockdown, most children were learning at home. As a result, many parents were more involved in, and developed a better understanding of, their child's learning. The increased use of digital technology has also given parents who have the access and skills, an increased understanding of their child's learning, as well as the opportunity to engage digitally with parent forums.

For example, some parents and carers welcomed the opportunity to engage digitally with school and council parent groups from their homes, without having to travel or organise childcare. 88 This is a positive development that can be built on.

Pupil engagement is happening but inconsistently and not always in line with best practice

121. Pupil engagement structures are in place at school and council levels. For example, in Shetland, the council uses its MSYPs (Members of the Scottish Youth Parliament) to gather opinion as they sit on the Education and Families Committee. The extent to which council and school engagement structures are meaningful and result in pupils influencing improvement is variable. Most schools have a pupil council but students in our focus groups told us that this does not always mean that their voices are being heard. A recent survey of black, asian and minority ethnic (BAME) secondary school pupils in Scotland also found a need for those involved in decision-making in school education to further listen to and value their voices.89

122. In the Ipsos MORI Young People in Scotland survey in 2019, 37 per cent of all respondents said that their school was good at talking to them about what they wanted to get from their time at school (34 per cent of females and 41 per cent of males). A fifth said that their school was bad at this. The remaining respondents said it was neither good nor bad, they didn't know, or they preferred not to say.

123. The recent pandemic has led to a welcome increase in children and young people being asked for their opinions, particularly through third sector organisations and at a school level. In some cases, young people's views have influenced decisions, for example in response to the method of grading awards in the absence of exams. However, the Children's Commissioner has highlighted the need for the Scottish Government to routinely assess the impact of decisions on children and on children's rights. 90 The CERG now has a youth panel but this was only established in October 2020, six months after the main group. The SQA has also now set up a learner panel to work with children and young people. There is scope for the Scottish Government and councils to be more proactive in communicating with children and young people about how their views have then been taken into account in the decision-making process.



37 per cent of young people surveved said that their school was good at talking to them about what they want to get from their time at school

Spending on education

- 1 Council spending on primary and secondary school education across Scotland increased by 5.1 per cent in real terms between 2013/14 and 2018/19, from £4.1 billion to £4.3 billion. Most of the real-terms increase in spend can be attributed to the Attainment Scotland Fund, which the Scottish Government set up in 2015/16 to close the poverty-related attainment gap. When this is excluded, real-terms spending increased by 0.7 per cent during the period, to just over £4.1 billion.
- 2 Councils spend just over a quarter of their revenue budgets on education. There is wide variation in councils' spending per pupil but no link between that and attainment levels.
- 3 The Attainment Scotland Fund represented around four per cent of overall education revenue budgets in 2018/19. The funding is only confirmed until 2021/22 and councils highlighted that they will face significant challenges if they no longer have it.
- 4 The Scottish Government had put over £200 million extra money into Covid-19 mitigation measures and education recovery by the beginning of January 2021. It is not yet clear how much additional cost will rest with local government.

Council spending on school education has increased in real terms

124. Most funding for school education comes through councils. Our Local Government in Scotland: Financial Overview 2019/20 (1) reports on the financial position of councils. Councils' funding and income increased in 2019/20, however reductions over the last seven years are still larger than other areas of the Scottish budget. Councils have limited flexibility over how they use additional funding, and the financial overview provides further detail on this. 91 The remainder of funding for school education comes directly from Scottish Government and Scottish Government agencies.

125. Taking inflation into account, council revenue spending on school education across Scotland increased by 5.1 per cent between 2013/14 and 2018/19, from £4.1 billion to £4.3 billion. This excludes spending on early learning and childcare and spending on special schools and community learning. In 2018/19 councils spent £2.2 billion on primary education and £2.1 billion on secondary education, an increase of nine per cent and one per cent respectively since 2013/14. When the ASF spend is excluded, the increase in real terms over the period becomes 0.7 per cent, to just over £4.1 billion (Exhibit 5). We set our approach to analysis of financial information in Appendix 1. Methodology (page 52).

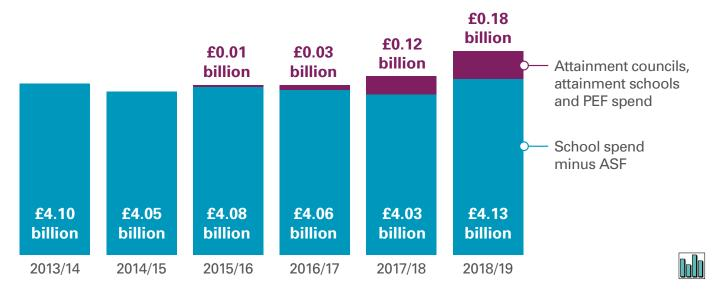
126. Spending has increased in some areas and decreased in others. Teaching staff is the largest area of education spending for councils and this increased by 4.2 per cent in real terms (ie when adjusted for inflation) from 2013/14 to 2018/19, from £2.3 billion to £2.4 billion. The second largest area of spending is nonteaching staff, such as pupil support assistants and business support staff, which increased by 16.2 per cent in real terms, from £519 million in 2013/14 to £604 million in 2018/19.



Exhibit 5

Spending on school education in real terms 2013/14 – 2018/19

Council spending on school education has increased slightly in real terms when ASF money allocated to councils and schools is excluded.



Source: Local Government Finance (LFR) Statistics, Scottish Government. School spending is for primary and secondary schools and excludes special schools.

- **127.** Some of the increase in education spending can be attributed to Scottish Government policy, for example spending on school meals has increased by 12.1 per cent in real terms to £190 million. In 2015, the Scottish Government began funding free school meals for all children in primary 1 to primary 3.
- 128. Spending has fallen in areas such as school hostels, school transport and additional support for learning (ASL) in mainstream schools. Over the same period spending on ASL has increased in special schools, and in the overall education budget ASL spending in real terms has increased by 8.2 per cent.

Education accounts for around a quarter of council revenue spending and was one of the few services where council spending was increasing prior to the pandemic

- 129. Council spending on school education accounts for around a quarter of council revenue expenditure. Prior to the Covid-19 pandemic it was one of the few services where spending was increasing. 92 Spending on total education services has increased by seven per cent in real terms since 2013/14, reflecting Scottish Government policies such as the increase in funded early learning and childcare. There are elements in the local government settlement from the Scottish Government for school education where councils have little flexibility. These include increases in teacher pay, teacher numbers and the Teacher Induction Scheme which guarantees a one year post to eligible teaching graduates.
- **130.** Over the same period the percentage of general fund expenditure that was spent on school education (excluding early learning and childcare, special schools and community learning) increased slightly from 26.4 to 27.7 per cent. The percentage varies across councils depending on local needs and decisions. Across attainment challenge councils it varies from 20.2 per cent in Glasgow City to 33.8 per cent in North Lanarkshire, and in non-attainment challenge councils it varies from 18.8 per cent in Shetland to 40.1 per cent in East Renfrewshire.
- 131. Spending increased in all attainment challenge councils over this period, ranging from 2.0 per cent in West Dunbartonshire to 18.4 per cent in Glasgow City, whereas spending fell in real terms in seven out of 23 non-attainment challenge councils. There are many factors outwith the ASF which affect the change in overall spending. For example, Midlothian and Edinburgh had the largest increases in pupil numbers over the period and were among the councils with the largest increases in overall spending.

The Attainment Scotland Fund is a small percentage of total education spending

- 132. The SAC is a major policy initiative accompanied by ASF funding. But it is important to recognise that this represents a small percentage of total council spending on education. In 2018/19, ASF spending was £179.5 million, which was around four per cent of total council education spending in that year.
- **133.** The proportion of school education spending that came from the ASF in 2018/19 also varied across councils, from 0.7 per cent in Orkney and Shetland to 9.9 per cent in Dundee City.

Spending on school education fell in real terms in most attainment challenge councils when ASF money is excluded

134. We noted earlier that total national education spending including ASF increased by 0.7 per cent in real terms between 2013/14 and 2018/19, but this increase is not reflected in all councils. Spending in all attainment challenge councils except Glasgow fell over this period if ASF money is excluded. In contrast, spending still increased in 13 of the 23 non-attainment challenge councils.

The Scottish Government also funds central agencies

135. The Scottish Government also funds Education Scotland to work with councils, schools and RICs and to provide national services. Education Scotland's core budget fell in real terms from £25.3 million in 2013/14 to £20.4 million in 2018/19.93 94 The budget for 2020/21 increased to £25.6 million (in 2018/19 prices) to account for additional posts in the organisation and is set to increase again to £28.2 million in 2021/22.95 Other funding is distributed through agencies; for example, Skills Development Scotland funds foundation apprenticeships and the Scottish Funding Council funds college provision for school students.

There is variation in spending per pupil across Scotland, and this is not related to the variation in attainment

136. The national average spend per primary school pupil in 2018/19 was £5,259, a real-terms increase of 2.8 per cent since 2013/14.96 Real-terms expenditure on primary schools increased by 9.0 per cent over the period and the number of pupils increased by 6.1 per cent. The national average spend per secondary school pupil in 2018/19 was £7,157. This is a real-terms increase of 1.4 per cent since 2013/14. Real-terms expenditure on secondary schools increased by 0.3 per cent over the period and secondary pupil numbers fell by 1 per cent. 97

137. The three island councils had the highest spending per primary school pupil in 2018/19, ranging from £8,041 per pupil in Shetland to £9,153 per pupil in the Western Isles. There is wide variation across mainland councils, with spending per primary pupil ranging from £4,655 in Falkirk to £6,490 in Argyll and Bute.

138. Our analysis has not found a link between spending per pupil and educational attainment. For example, councils with higher spending per primary pupil do not always have higher proportions of pupils achieving expected CfE levels in numeracy or literacy. Similarly, councils with higher spending per secondary pupil do not always have higher attainment at senior level, and some with lower spending per pupil have higher rates of attainment. Many factors impact on the average spend per pupil such as teacher demographics, local choices over nonring-fenced elements of the education staffing budget, public-private partnership/ public finance initiative (PPP/PFI) contract costs and arrangements, service design and management structure. Access to ASF money also has an impact. 98

Teacher numbers were increasing prior to Covid-19 and there has been an injection of staff to support Covid-19 recovery

139. As outlined in paragraph 126, teaching staff is the largest area of education spending for councils. There were 49,728 full-time equivalent (FTE) teachers in primary and secondary schools in Scotland as at September 2020, up from 46,361 in 2014 (7.3 per cent increase) and 48,550 in 2019 (2.4 per cent increase).99 Around 50,000 teachers are based in schools with around 3,000 others centrally employed or based in special schools. Between 2014 and 2020:

 primary school teachers in schools increased by 2,691 FTE, from 22,960 to 25,651 (up 11.7 per cent); the pupil: teacher ratio decreased from 16.8 to 15.4

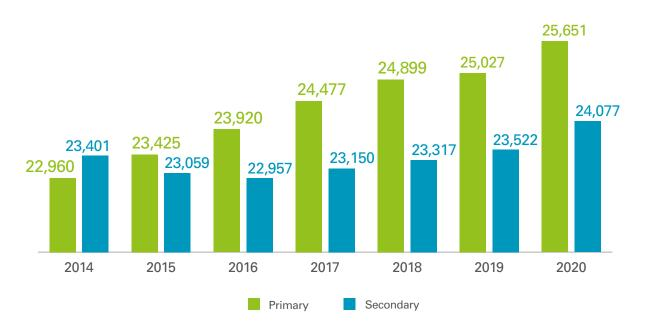
secondary school teachers in schools increased by 676 FTE, from 23,401 to 24,077 (up 2.9 per cent). Pupil numbers increased in 2019 and 2020, reversing the previous declining trend and the pupil: teacher ratio increased slightly from 12.2 to 12.5.¹⁰⁰

140. The year-on-year increase in 2020 is larger than in previous years because the Scottish Government provided additional funding for staffing as part of the Covid-19 response (paragraph 144). Exhibit 6 shows how teacher numbers have changed year on year.

Exhibit 6

Number of primary and secondary school teachers (FTE) 2014–2020

There was a larger increase in teachers in 2020 following Scottish Government funding for the Covid-19 response.



Source: Summary statistics for schools in Scotland, Scotlish Government. Figures taken at census in September each year.

The number of support staff has also increased

141. Changes to support staff definitions mean data is only available going back to 2017. The number of support staff increased between 2017 and 2019, particularly pupil support assistants, behaviour support staff and home-school link workers.

142. Some of the increase may be attributable to the availability of ASF funding. Our data returns indicate that, other than teachers, the most common additional staff recruited using ASF funding were pupil support assistants. The 29 councils that submitted a return together employed at least 55 pupil support assistants and at least 30 home-school link workers in 2018/19 using ASF money.

143. There is some evidence that home-school link workers are having an impact on outcomes. Education Scotland's review of attainment challenge councils found that home school link workers had a positive impact on attendance, exclusions and engagement in schools. 101

By the start of January 2021, the Scottish Government had put over £200 million of extra money into Covid-19 mitigation measures and education recovery

144. Since the pandemic started the Scottish Government has provided or committed additional money to support education. This includes:

- £80 million to recruit 1,400 teachers and 200 support staff (£75 million for teachers and £5 million for support staff) over a period of two years with some flexibility to prioritise teachers or support staff depending on local need
- £50 million for costs associated with health protection measures, enhanced cleaning and other logistics, £20 million of which had been allocated to councils by January 2021
- £25 million to provide digital devices and internet connection to schools
- £1.5 million capital funding for school transport
- an additional £45 million of funding for councils announced in early January 2021 which may be used for the purposes of recruiting additional staff, additional digital devices and providing additional family support.

145. At December 2020:

- councils had recruited 1,423 teachers and 247 support staff
- £24 million of the £25 million for digital inclusion had been allocated to councils. Of the original target of 70,000 devices, over 58,000 had been provided to learners, along with 10,000 connections.

146. The £80 million for staff is to be provided over a period of two years with £53.3 million in 2020/21 and £26.7 million in 2021/22. The Scottish Government has indicated that it expects councils to be able to retain these posts in future by funding them through other teachers retiring and leaving the profession. COSLA has highlighted potential risks with this approach if teachers do not leave at the rate expected.

It is not yet clear how much of the additional costs of mitigation measures and recovery will rest with local government

147. The Scottish Government announced £50 million funding for councils for logistics associated with re-opening schools. By January 2021, £20 million of this has been allocated by local government leaders (through COSLA) using a formula with 90 per cent based on education-related Grant Aided Expenditure (GAE) and 10 per cent based on rurality in councils, to reflect the additional cost pressures. The remaining £30 million will be distributed following a cost collection exercise carried out by COSLA, designed in consultation with the Covid-19 Education Recovery Group.

148. The exercise collected actual expenditure data from councils from the beginning of the 2020/21 financial year (1 April) to the end of October 2020, with projected costs for the rest of the year. COSLA is still undertaking quality assurance work on the data returned, however it highlights significant pressure in the following areas:

- Staffing: the cost of extra staffing has been significant for councils, in some cases exceeding the grant provided by the Scottish Government, although COSLA acknowledged the funding announcement in January 2021 may help mitigate this.
- Digital devices and connectivity.
- Personal Protective Equipment (PPE): councils have had to invest significantly in face coverings and other PPE for staff and pupils to minimise transmission of the virus.
- Cleaning: cleaning has been increased and upscaled significantly to comply with public health guidelines.
- Heating and ventilation: schools have had to increase the amount of time doors and windows are left open for ventilation. In the autumn and winter months this has led to additional heating costs to maintain indoor temperatures.
- Additional equipment to avoid pupils sharing: in catering there are more single uses of products and service delivery costs.

149. Councils have indicated that they do not expect the £50 million for logistics to be sufficient to meet the additional costs of Covid-19 mitigation measures, and this will be a pressure on education budgets.

Endnotes

- 1 National Performance Framework N., Scottish Government
- 2 National Improvement Framework and Improvement Plan: 2021, Scottish Government, 2020
- 3 Coronavirus (COVID-19): Scotland's Strategic Framework, Scottish Government, October 2020
- 4 Standards in Scotland's Schools etc. Act 2000, Scottish Parliament
- 5 Standards in Scotland's Schools etc. Act 2000 amended by Education (Scotland) Act 2016, Scottish Parliament
- 6 Schools in Scotland summary statistics 2020, Scottish Government, December 2020
- 7 Scottish Local Government Finance Statistics, Scottish Government, 2020
- 8 Pupil Equity Funding: school allocations 2021 to 2022, Scottish Government, May 2020
- 9 National Improvement Framework and Improvement Plan: 2021, Scottish Government, 2020
- 10 Curriculum for Excellence 🕟
- 11 National Improvement Framework and Improvement Plan 2021, Scottish Government, December 2020
- 12 Young People in Scotland Survey 2019, Ipsos MORI
- 13 National Improvement Framework: Consultation on measuring the attainment gap and milestones towards closing it, Scottish Government. October 2017
- 14 National Improvement Framework and Improvement Plan 2021, Scottish Government, December 2020
- 15 National Improvement Framework 2017, Scottish Government, December 2016
- 16 School leaver attainment and initial destinations statistics, Scottish Government; Insight Database, Scottish Government
- 17 Exam pass rates are not exactly the same as the indicators we have used to measure school leaver attainment. Leaver attainment for 2019/20 had not been published when we carried out our audit work and we are using exam qualification attainment rates as a proxy measure.
- 18 School leaver attainment and initial destinations statistics, Scottish Government
- 19 SQA post review data provided by Scottish Government
- 20 Data collected by Audit Scotland from councils (based on 28 councils that returned data)
- 21 These include the ASDAN awards (Award Scheme Development and Accreditation Network), REHIS (the Royal Environmental Health Institute of Scotland), Play Leaders, Open University Young Applicants in Schools Scheme (YASS) and the Prince's Trust Awards.
- 22 SIMD measures relative levels of deprivation across small areas in Scotland known as datazones. The most deprived areas are those with the highest levels of deprivation based on indicators relating to income, employment, health, education, access to services, crime and housing.
- 23 News release, SQA Awards update, Scottish Government, 8 December 2020
- 24 Additional university places in 2020–21 following 2020 SQA results: SFC Announcement, Scottish Funding Council, 26 August 2020
- 25 Rapid Review of National Qualifications Experience 2020, University of Stirling, September 2020
- 26 Achievement of Curriculum for Excellence levels 2018–19, Scottish Government, December 2019
- 27 Independent Children's Rights Impact Assessment on the Response to Covid-19 in Scotland, Children and Young People's Commissioner Scotland, July 2020
- 28 Impact Assessment: The closure and reopening of schools as part of the COVID-19 recovery process in Scotland, Scottish Government, August 2020
- 29 Rapid Review of National Qualifications Experience 2020, University of Stirling, September 2020
- **30** Ibid.
- 31 The impact of COVID-19 on families, children and young people in Glasgow. Bynner, C., McBride, M., Weakley, S., Ward, S., McLean, J., Children's Neighbourhoods Scotland, September 2020

- 32 How to build back better: Listening to the voices of our young people, MCR Pathways, July 2020
- 33 How are you doing? A report on the findings from the How are you doing? Survey using data from April, May and June 2020, Children's Parliament, August 2020
- 34 How are you doing? A report on the findings from the How are you doing? survey, Children's Parliament, November 2020
- 35 Equity Audit deepening our understanding of the impact COVID-19 and school building closures had on children from socio-economically disadvantaged backgrounds and setting clear areas of focus for accelerating recovery, Scottish Government, January 2021
- 36 Children's and young people's mental health (*), Audit Scotland, September 2018
- 37 Coronavirus (COVID-19): mental health transition and recovery plan, Scottish Government, October 2020
- **38** Ibid.
- 39 News release, Children's and young people's mental health , 2 November 2020
- 40 Foundation Apprenticeships: Progress Report, Skills Development Scotland, 2020
- **41** Ibid.
- 42 National Improvement Framework and Improvement Plan 2021, Scottish Government, December 2020
- 43 Scottish Funding Council's Infact database
- 44 The Financial Sustainability of Colleges and Universities in Scotland Review Report, Scottish Funding Council, October 2020
- 45 Covid-19 and the career prospects of young people, Institute for Fiscal Studies, July 2020
- 46 The 100,000 challenge, Institute for Public Policy Research, August 2020
- 47 Young Person Guarantee No-one Left Behind, Initial Report, Scottish Government, September 2020
- 48 *Planning for outcomes* Audit Scotland, June 2019
- 49 Insight Database, Scottish Government
- 50 2020 Alternative Certification Model: Equality Impact Assessment, SQA, August 2020
- 51 National Improvement Framework and Improvement Plan: 2021, Scottish Government, December 2020
- 52 The national criteria for free school meals are largely based on the receipt of benefits. PEF funding is allocated on this basis. Other elements of ASF are allocated based on the percentage of pupils in each school who live in the 20 per cent most deprived data zones in Scotland, or the percentage of the total school population who live in the 20 per cent most deprived data zones, based on SIMD. SIMD is the Scottish Government's primary measure of deprivation in relation to educational attainment and performance.
- 53 Coronavirus (Covid-19): supporting pupils, parents and teachers learning during term 4, Scottish Government, April 2020
- 54 How well are the Scottish Attainment Challenge authorities improving learning, raising attainment and closing the poverty-related attainment gap? Summary report, Education Scotland, June 2019
- 55 Attainment Scotland Fund evaluation: headteacher survey report 2019, Scottish Government, October 2020
- 56 How well are the Scottish Attainment Challenge authorities improving learning, raising attainment and closing the poverty-related attainment gap? Summary report, Education Scotland, June 2019
- 57 Coronavirus: Considering the Implications for Child Poverty Supporting local authorities and health boards to consider what steps they can take to respond effectively, Improvement Service, April 2020
- 58 Teachers' Responses and Expectations in the Covid-19 School Shutdown Period in the UK, University of Glasgow, Colleges of Social Science, April 2020
- 59 COVID in Colour: The experiences of young Black and People of Colour Scots during the pandemic, Intercultural Youth Scotland, May-June 2020
- 60 Appendix 4: Poverty, Food and Digital Access: Children's Rights Impact Assessment (CRIA), Independent Children's Rights Impact Assessment on the Response to Covid-19 in Scotland, Children and Young People's Commissioner Scotland, June 2020
- 61 Teaching during the Covid-19 shutdown, Member Survey Results, Educational Institute of Scotland (EIS), May 2020
- **62** Ibid.
- **63** Ibid.
- 64 Teachers' Responses and Expectations in the Covid-19 School Shutdown Period in the UK, University of Glasgow, Colleges of Social Science, April 2020
- 65 Public Tableau, Learning Analysis, Covid-19 Schools and Childcare Information, Scottish Government Analytical Services

- 66 News release, SQA Awards update, Scottish Government, 8 December 2020
- 67 Independent Children's Rights Impact Assessment on the Response to Covid-19 in Scotland, Children and Young People's Commissioner Scotland, June 2020
- 68 Parliamentary Question S5W-32882, Answered by John Swinney, 09/11/2020
- 69 Digital progress in local government (1), Audit Scotland, January 2021
- 70 Equity Audit deepening our understanding of the impact COVID-19 and school building closures had on children from socio-economically disadvantaged backgrounds and setting clear areas of focus for accelerating recovery, Scottish Government, January 2021
- 71 International Council of Advisors Report 2018–2020, Scottish Government, December 2020
- 72 Education Reform Joint Agreement, Scottish Government, 2018
- 73 An Empowered System National Improvement Hub
- 74 Covid-19 Education Recovery Group N, Role and remit, Scottish Government
- 75 SOLACE is the Society of Local Authority Chief Executives
- 76 Independent Children's Rights Impact Assessment on the Response to Covid-19 in Scotland, Children and Young People's Commissioner Scotland, July 2020
- 77 Audit Scotland fieldwork, November 2020
- 78 Teaching during the Covid-19 shutdown, Educational Institute of Scotland, May 2020
- 79 Update on Readiness for Remote Learning to Deputy First Minister and Cabinet Secretary for Education and Skills, Education Scotland, November 2020
- 80 Focus group with youth organisations, November 2020
- 81 The Educational Institute of Scotland: School-based Member Survey Results, Educational Institute of Scotland (EIS), November 2020
- 82 Public Tableau, SG Analytical Services: Learning Analysis, Covid-19 Schools and Childcare Information
- 83 Teaching during the Covid-19 shutdown, EIS, May 2020
- 84 Teachers Responses and expectations in the Covid-19 School Shutdown Period in the UK, University of Glasgow, Colleges of Social Science, April 2020
- 85 Learning together: national action plan on parental involvement, engagement, family learning and learning at home 2018-2021, Scottish Government, August 2018
- 86 Parental Involvement and Engagement Census, Publication Factsheet, Scottish Government, April 2019
- 87 National Improvement Framework and Improvement Plan: 2021, Scottish Government, December 2020
- 88 Audit Scotland fieldwork, November 2020
- 89 In sight: The perceptions and experiences of Black, Asian and Minority Ethnic young people in Scottish Schools, Intercultural Youth Scotland and EDI Scotland, November 2019
- 90 Independent Children's Rights Impact Assessment on the Response to Covid-19 in Scotland, Children and Young People's Commissioner Scotland, July 2020
- 91 Local Government in Scotland: Financial overview 2019/20 (1), Audit Scotland, January 2021
- 92 Local Government in Scotland: Overview 2020 (1), Audit Scotland, June 2020
- 93 Education Scotland: Annual report on the 2013/14 audit 🖭, Audit Scotland, March 2014
- 94 Education Scotland: Annual Audit Report 2018/19 (1), Audit Scotland, December 2019
- 95 Scottish Budget 2021–2022, Scottish Government, January 2021
- 96 Local Government Benchmarking Framework (LGBF) N., Solace Scotland, COSLA, Improvement Service
- 97 LGBF figures will differ slightly from LFR figures used in paragraph 125 because the LGBF indicators remove spend on support services.
- 98 Local Government Benchmarking Framework: National Benchmarking Overview Report 2018–19, SOLACE Scotland, COSLA, Improvement Service, 2020
- 99 Summary statistics for schools in Scotland, Scottish Government, December 2020
- 100 lbid.
- 101 Scottish Attainment Challenge Team: update summary report, April-July 2019, Education Scotland

Appendix 1. Methodology

Our objectives

- We carried out audit work in two phases. The first phase of work took place prior to the Covid-19 pandemic. It aimed to establish how effectively the Scottish Government, councils and their partners are improving outcomes for young people through school education.
- The second phase of work took place in late 2020 and examined how the Covid-19 lockdown, recovery and ongoing public health measures are impacting on outcomes for young people through school education. It also considered the effectiveness of the mitigation measures put in place by the Scottish Government, councils and their partners.
- Our audit questions are set out in the **scopes** second phase of the work.

Our methodology

- We conducted interviews and focus groups with a range of stakeholders
 during both phases of the audit work. These included the Scottish
 Government, COSLA, Improvement Service, ADES, RIC Leads, Skills
 Development Scotland, Colleges Scotland, Universities Scotland, Education
 Scotland, Scottish Qualifications Authority, teaching unions and professional
 bodies, national parent groups, youth representation bodies and third
 sector organisations. We also interviewed the Scottish Funding Council and
 SOLACE as part of the first phase of work.
- In the first phase we carried out detailed fieldwork in four council areas (Dundee City, Fife, Renfrewshire and Shetland) to gain a wider understanding of school education at a local level. The areas were chosen based on criteria which included a spread in attainment performance, a mix of rural and urban areas and a mix of attainment challenge and nonattainment challenge councils.
- Within each of the four council areas we conducted interviews and focus
 groups with elected members (on relevant scrutiny committees), Directors
 of Education, Heads of Service, central education department staff including
 finance, resources and quality improvement, representatives from local
 colleges and other partner organisations eg third sector providers, Education
 Scotland staff eg Attainment Advisers, pupils, parent/carers, head teachers,
 teachers, trade unions representatives and Developing the Young Workforce
 (DYW) representatives, including employers and Skills Development
 Scotland in some areas.
- We reviewed documents in each of the four councils including education plans, school improvement plans, PEF plans, committee documents, evaluation reports and annual service reports.

- As part of the first phase of the audit we sought the views of young people in a number of ways:
 - We worked with Audit Scotland's Inform 100 panel, a panel of young advisers aged 12–25, to help shape the scope of the audit, design questions for the survey and focus groups of young people. The young advisers also helped facilitate two focus groups with youth groups.
 - We added two questions to the Ipsos MORI Young People in Scotland Survey 2019 to help gain the views of young people in schools. These were What are the top 3 most important things from the following list, if any, you hope to get out of your time at school? and How good or bad is your school at talking to you about what you want to get from your time at school? It is a survey of secondary school pupils across Scotland with 1,731 respondents.
 - We carried out focus groups with primary and secondary school pupils in each fieldwork council area, along with focus groups with two youth groups in two of the areas.
- In both phases of the audit we reviewed national documents including key Scottish Government and stakeholder documents including plans, reviews, inspection reports, evaluations and minutes of key groups. In the second phase we reviewed a range of reports from national bodies on the response to Covid-19.
- We reviewed research reports from a range of organisations, and evidence sessions and papers of the Scottish Parliament's Education and Skills Committee.
- In the first phase of the audit we reviewed returns from a data request issued to all 32 councils asking for information on council education structures, finance information, staffing information and wider achievements and qualifications.

Data analysis

We carried out detailed data analysis in the first phase of the audit work, and we updated this where appropriate when we carried out further work in late 2020.

Attainment

- Performance in primary school and early secondary is measured using Achievement of Curriculum for Excellence Levels (ACEL). The first set of data was published in 2015/16 but we have used 2016/17 as the baseline year due to consistency issues with the data prior to 2016/17.
- We used two sources of data to analyse senior phase attainment up to 2018/19: The Summary Statistics for Attainment and Initial Leaver Destinations publication and the Insight benchmarking tool. Data for some indicators is only available at a detailed level (eg council and SIMD quintile) via Insight. We were given access to Insight so we could carry out our own analysis for the audit. The two sources both use SQA data however there are some differences in the coverage including:
 - Summary Statistics for Attainment and Initial Leaver Destinations includes all leavers in a given school year. Insight excludes people who

- leave school before senior phase (S4-S6) and leavers from special schools
- in Insight a 'D' grade at level 5 is counted as a level 5 award whereas in the attainment and leaver destinations publication it would count as level 4 (and so on for other levels of award)
- Insight includes awards from non-SQA providers such as The Duke of Edinburgh's Award and Youth Scotland.
- We used SQA data on attainment rates for graded national qualifications for pupils in 2020. These are not exactly the same as the indicators we have used to measure school leaver attainment. Leaver attainment for 2019/20 had not been published when we carried out the audit work and we used qualification attainment rates as a proxy measure.
- We used data on the percentage of 16–19 year olds participating in Education, Employment or Training that is published and managed by Skills Development Scotland.

Indicators in exhibit 3

Due to the number of ways of looking at the data we decided to look at four indicators in closer detail. The indicators and reasons for choosing them are below:

- 1 or more award at level 5 (NIF indicator) This is one of the 11 key measures in the NIF. It affects most pupils.
- Participation (NIF indicator) This looks at outcomes beyond performance in exams and affects all pupils.
- Literacy and numeracy at level 4 (Insight) This is a key area of focus for the Scottish Attainment Challenge.
- Five or more awards at level 5 (Insight) This is a measure of those who have achieved a higher level of attainment in exams.

Financial data

- We analysed financial data from the Local Financial Returns (LFRs) which are used to produce the Local Government Finance Statistics published by the Scottish Government. Financial data relates to primary and secondary schools and excludes Early Learning and Childcare, special schools and community learning unless stated. This data was only available up to 2018/19 when we carried out the audit work. Where we have calculated figures in real terms, we have used 2018/19 as the baseline year.
- Real terms figures were calculated using *GDP deflators at market prices* and money GDP at September 2019 🕟
- We analysed additional information on Attainment Challenge and Pupil Equity Fund allocations and spending, and RIC funding using some data published by the Scottish Government and some requested directly from councils.
- We used data from Scottish Government announcements on funding, and information provided to us by the Scottish Government and COSLA.

Workforce data

• We analysed data on teacher numbers and other staff which has been published by the Scottish Government. We also used data from Scottish Government announcements.

Appendix 2. Advisory group

Audit Scotland would like to thank members of the advisory group for their input and advice throughout the audit.

Member	Organisation
Sam Anson	Scottish Government
David Belsey	The Educational Institute of Scotland
Jackie Brock	Children in Scotland
Craig Clement (left in December 2020)	Association of Directors of Education in Scotland
Greg Dempster	Association of Headteachers and Deputes in Scotland
Eddie Follan	Convention of Scottish Local Authorities
Gayle Gorman	Education Scotland
Gary Greenhorn (joined in January 2021)	Association of Directors of Education in Scotland
Carrie Lindsay	Association of Directors of Education in Scotland
Graeme Logan	Scottish Government
Maureen McKenna (not involved in the updated work)	Association of Directors of Education in Scotland
Janie McManus (joined in October 2020)	Education Scotland
Eileen Prior	Connect
Jim Thewliss	School Leaders Scotland
Maria Walker (left in October 2020)	Education Scotland

Note: Members sat in an advisory capacity only. The content and conclusions of this report are the sole responsibility of Audit Scotland.

We would also like to thank the members of the Inform 100 youth panel who worked with us throughout the audit.

Improving outcomes for young people through school education

Audit Scotland's published material is available for download on the website in a number of formats. For information on our accessibility principles, please visit: www.audit-scotland.gov.uk/accessibility 🕟

For the latest news, reports and updates, follow us on:













T: 0131 625 1500 E: info@audit-scotland.gov.uk www.audit-scotland.gov.uk

ISBN 978 1 913287 42 9 AGS/2021/2

Universities Scotland's briefing for the Education, Children and Young People Committee to inform pre-2022/23 Budget Scrutiny

We are grateful for the Committee's role in pre-budget scrutiny. Scotland's universities are hopeful that the Scottish Government's budget will invest additional resource into universities to support students and staff to overcome the impact of the pandemic and in ways that enable universities to increase their existing support for the recovery, which includes support for Scottish businesses and the wider workforce.

Universities Scotland has submitted its funding bid to the Scottish Government. The full bid, including detail on the financial pressures facing the sector can be <u>found here</u>. This submission summarises some of the key points in our bid.

Context

- The pandemic has had a hugely detrimental impact on students, on staff and on universities. Universities are still far from operating as business-as-usual, with most working extremely hard to deliver hybrid teaching and research under what is essentially level 0 restrictions (rather than "beyond level 0" like much of the rest of Scotland's economy and society). This is hugely time and resource intensive.
- In 2020 the Scottish Funding Council described the immediate period and next year or two (academic years 2021/22 and 2022/23) as "emergency years" for universities. It reconfirmed the "emergency" and "extremely volatile" environment when it published its Review of Coherence and Sustainability in late spring this year.¹
- University borrowing now stands at £1.7 billion, which is simply unsustainable, and 50% of institutions are forecasting deficits for 2020/21.
- Universities received some "emergency" funding from Scottish Government to get them through the worst of the pandemic. Additionally, last year some programmes were funded by short-term, COVID-related pots of money from the UK Government. The Scottish Government's next budget is not the time to withdraw that resource and leave universities facing financial instability again. Cuts to university funding – whether they are applied directly or through an expectation that universities can absorb additional provision, like apprenticeships, from within their core budgets, will be deeply damaging to universities' ability to support their students, their staff and the wider communities that depend on them.

We'd like to draw the following points of our budget submission to the Scottish Government to your attention:

An increase is needed in the amount invested per student to avoid a long and harmful COVID legacy.

- Universities want to see an increase of £120 million into the higher education Teaching Grant (TG) to directly support the education of undergraduate students.
- The pandemic's disruption to education has taken a toll on our students. Half of school and college leavers now feel unprepared for university and 80% of students say the pandemic had a negative effect on their learning.

-

¹ https://www.sfc.ac.uk/review/review.aspx

- These harmful impacts on our learners won't just right themselves and it can't possibly be compensated for by universities when there is now £869 less public funding in real terms for universities to invest in every student than there was in 2014/15. The increase we are asking for would take SFC funding per student from £5,760 to £6,640²; still significantly below the funding level Scotland invests in other parts of the education system.
- There has never been such an important time for the Scottish Government to increase the level of teaching resource per student. Investment now will help students to catch up on lost learning. It will support access, transitions, study skills and the wider student experience, which in turn supports student retention and successful outcomes.

Scotland must ensure that Graduate Apprenticeship funding is additional – not skimmed off existing grants.

- On top of core undergraduate funding, universities need to see an additional £7 million of additional and recurring funding found to support the 1,378 number of graduate apprenticeships that last year's budget helped to expand.³
- Last year's budget paid for this with one-off COVID consequentials. As that was a
 one-year solution, the long-term financial security of graduate apprenticeships is
 now at risk, with the sector worried that rather than provide additional resource for
 additional activity, the funding will be taken from within the existing Teaching Grant,
 further eroding the resource available for each undergraduate student, as
 described above, and leaving universities unable to meet their needs.

We need to fund Scottish research at a level that allows universities to bring back more investment to Scotland and create sustainable growth.

- Until recently, Scottish research punched well above its weight. Scottish universities won a high share of UK research funding. That performance has slipped: in 2013/14 we won 15.39% of competitive UK research funding; that has declined to 12.96%. Each percentage point drop means a loss of £20m.
- Scotland's performance is no longer as strong because this is a competitive process against universities and research institutes across the rest of the UK; Scotland's core funding for research has declined whilst investment in R&D in England has increased. The SFC Review estimates that Scottish research is underfunded by £328m.
- Every penny of UK research funding makes Scottish investment go further, creates jobs and levers in private and foreign investment.
- Universities need to see a £36.5 million boost to the Research Excellence Grant in
 this budget to give them a chance to get back on track and bring in more resource
 for Scotland. Investing now, ahead of the 2022 REF outcome, which we hope will
 reconfirm the excellence of Scottish research, sets Scotland up to capitalise on
 those results.
- A further £3 million per year for the Research Postgraduate Grant would help to address the major disruption that early-career researchers have faced due to the pandemic, with their research delayed and time-limited funding running out.

² This figure describes the level of teaching funding provided by the SFC. This does not include the SAAS undergraduate tuition fee component of the funding that universities receive. That element of teaching funding has remained static at £1,820 in over ten years (since 2009-10) reducing its real term value by over 20%.

³ Scottish Funding Council, Paragraph 43 here: university-final-funding-2021-22-announcement.pdf

Universities stand ready to do more to support SMEs and the existing workforce through the recovery but additional activity needs to be resourced.

- Demand for university innovation services and training and professional development has increased since the pandemic. The take-up of short courses and microcredentials has been very strong and the number of Scottish SMEs using Interface to partner with HEIs for innovation increased by 16% between August 2020 and July 2021.
- Universities have the capacity, but not the resource, to do more.
- Increasing the SFC's up-skilling and re-skilling budget by £7m would be money well invested in Scotland's existing workforce, helping them to pivot out of the disruption of the pandemic, towards opportunities in growth sectors such as renewables and digital.
- An increase of £4.5m in the Universities Innovation Fund, would restore the grant to its real terms value from 2014-15 and enable a step-change in universities' interaction with business at a crucial time for business adaptation and growth.

A multi-year settlement for universities and colleges.

- We note the Scottish Government's response to the Scottish Funding Council's recommendation that multi-year funding deals would help universities and colleges to plan strategically and better manage their way out of the funding challenges as exacerbated by the pandemic.
- Universities Scotland has been calling for multi-year settlements for years as the last one set out for the sector was a decade ago.
- We welcome the Scottish Government's indication that the Finance Secretary will
 publish a: "multi-year resource spending review framework for public consultation
 alongside Budget 2022-23" as set out in its response to the SFC Review but we're
 not clear whether that means we can rely on a multi-year settlement in 2022 for the
 period 2023-26.



Education, Children and Young People Committee

Pre-Budget Scrutiny: Auditor General for Scotland, Accounts Commission 3 November 2021

INTRODUCTION

The Auditor General is responsible for the audit of all public bodies in Scotland, except local authorities. The Accounts Commission is responsible for reporting on the audit of local government. Both are supported in their work by Audit Scotland and officials from that organisation will also be giving evidence.

PRE-BUDGET SCRUTINY

This session is intended to support the Committee in its pre-budget scrutiny. The Scottish Government's budget for 2022-23 is due to be published on 9 December 2021.

The Finance and Public Administration Committee issued <u>guidance for subject committees</u> on 25 June. This guidance builds on the work of the <u>Budget Process Review Group</u>, which reported in 2017. The review recommended the following framework for budget scrutiny.

- A full year approach: a broader process in which committees have the flexibility to incorporate budget scrutiny including public engagement into their work prior to the publication of firm and detailed spending proposals.
- A Continuous cycle: scrutiny should be continuous with an emphasis on developing an understanding of the impact of budgetary decisions over a number of years including budgetary trends.
- Output / outcome focused: scrutiny should also be evaluative with an emphasis on what budgets have achieved and aim to achieve over the long term, including scrutiny of equalities outcomes.
- Fiscal responsibility: scrutiny should have a long-term outlook and focus more on prioritisation, addressing fiscal constraints and the impact of increasing demand for public services.
- Interdependent: scrutiny should focus more on the interdependent nature of many of the policies which the budget is seeking to deliver.

The FPAC guidance states—

"Parliamentary committees should seek to influence the Budget when priorities are being set through constructive dialogue with Ministers, public bodies and other stakeholders. This dialogue should continue throughout the year using an outcomes-based approach." An outcomes-based approach is one that includes bringing together financial and performance information. A 2019 paper published by the then AGS on outcomes-based policy and scrutiny is explored briefly <u>later in this paper</u>. The Scottish Government's budget document also seeks to link spending decisions to outcomes. The <u>2021-22 budget stated</u>—

"The Scottish Budget is underpinned by Scotland's National Performance Framework. This sets out a vision for a more successful country, where all of Scotland has the opportunity to flourish through increased wellbeing, and sustainable and inclusive economic growth. Alongside this vision, the Scottish Budget delivers against our eleven national outcomes [in the NPF]". (p9)

DELIVERING OUTCOMES

National Performance Framework

The NPF has 11 national outcomes including one titled Children and young people, and another titled Education. These are set out in the Annexe to this paper.

National Improvement Framework

The Scottish Government <u>publishes a national improvement framework and plan</u> annually. This, "sets out the vision and priorities for Scottish education that have been agreed across the system, and the national improvement activity that needs to be undertaken to help deliver those key priorities." The framework is taken forward jointly between Education Scotland and the Scottish Government, along with other partners. The NIF focuses largely on pre-school and school education.

The vision for Scottish education is two-fold. It is—

- Excellence through raising attainment: ensuring that every child achieves the highest standards in literacy and numeracy, as well as the knowledge and skills necessary to shape their future as successful learners, confident individuals, responsible citizens, and effective contributors;
- Achieving equity: ensuring every child has the same opportunity to succeed, with a
 particular focus on closing the poverty related attainment gap.

There are 11 measures for measuring the attainment gap. These are

- 27-30 month review (children showing no concerns across all domains)
- Two Health and Wellbeing measures: Children total difficulties score at ages 4-12 and at ages 13 & 15
- Four measures of literacy and numeracy in primary and secondary schools
- Three school-leaver measures, having at least one qualification at SCQF Levels 4, 5 and 6 on leaving school
- 16-19 year olds participating in education, training or employment.

Outcome Agreements in FE and HE

Each year, Scottish Government funding for colleges and universities in Scotland is set out in the Scottish Budget and distributed to institutions via SFC. Following the budget announcement, the Minister with responsibility for Further Education, Higher Education and Science writes to the Chair of SFC setting out the Government's priorities for the sector in the year ahead in a Letter of Guidance. The Letter of Guidance is used by SFC to shape priorities for each institution. These priorities are then set out in Outcome Agreements between SFC and individual institutions.

These Outcome Agreements set out what institutions plan to do in return for their SFC funding. They also act as a means of monitoring the sector's progress on certain issues, e.g. student mental health and quality of learning.

For academic year 2020-21, the Outcome Agreements process was changed to take into account the impact of the pandemic. The Outcome Agreements process has evolved over the years and SFC has acknowledged that it has become time consuming. The 2020 Cumberford-Little report on the future of the college sector stated Outcome Agreements have: "... become a labour-intensive process, rarely meeting the aim of setting out succinctly what an institution is delivering for its public sector investment, and diverting precious resource from focusing on improved delivery. As it is, it is hard to see the real value the current OA process adds."

In response to such concerns, the SFC Review of Coherent Provision and Sustainability proposes that Outcome Agreements should develop into a National Impact Framework, with a focus on outcomes, longer term planning and gathering data and evidence to demonstrate impact. The review also called for the Government to set out its overall strategic intent for further and higher education and research, along with a national vision and strategy for the college and university estate.

The Scottish Government <u>published its response to the SFC's review</u> on 26 October 2021. This said—

"[The Scottish Government accepts] the SFC's recommendation that the Scottish Government should set out more clearly its longer-term strategic intent for tertiary education and research in Scotland and will consult with SFC, the sector and stakeholders in developing this further. We aim to give this priority and to have this work concluded at the earliest opportunity."

And—

"[The Scottish Government agrees] that SFC should lead the development of an associated National Impact Framework, that sets out the outcomes and impact we should expect from colleges and universities, and how they will be assessed. We expect SFC to create this in a way that connects with Scotland's National Performance Framework, which incorporates the United Nation's Sustainable Development Goals, and in partnership with us, the sector, students and key interests. Given the concerns expressed in the sector about the possible burden that SFC's proposals for a refreshed accountability framework may bring, we also expect SFC to balance rigour and proportionality in the way its accountability activities impact on the sector and the means by which this National Impact

Framework is tracked and made operational. The implementation of any framework must recognise the particular function and contribution of each element of the tertiary education system."

REPORTS AND BLOGS

Audit Scotland regularly prepares reports that are within the remit of this Committee, as well as more overarching commentary on the work of the public sector.

Planning for Outcomes

Audit Scotland was involved in the Budget Process Review Group which, as noted above, suggests a more output/outcomes focus of budget scrutiny. In 2019, the then AGS published <u>Planning for Outcomes</u>. This report set out to support Parliamentary scrutiny of outcomes and discussed some of the challenges of an outcomes-based approach to policy making and ways to achieve this.

The key challenges identified were:

- Greater collaboration across the public sector on how activities and finances work together and a shared understanding of how progress should be measured.
- Understanding that different intended outcomes might work against each other or seeking long-term goals could have short-term consequences.
- Complexity of understanding how and which public sector interventions lead to outcomes. This means that "the challenge to the public sector is how it can be clear about its intended impact, and gather the evidence to support and measure this effectively."
- Accountability and incentives support long-term and outcomes based approaches.
- "Outcomes are more difficult to measure than short-term targets or outputs, which again may put long-term objectives at risk if appropriate measurement criteria and a strong evidence base is not put in place."

The report argued for integration and collaboration across the public sector and a cultural commitment to outcomes-based approaches. It also stressed the importance of clearly setting out, at the outset, the outcomes that any policy initiative is intended to achieve as well as "the intermediate outputs, measures and milestones".

The report also said that financial reporting should show the link between financial decisions and outcomes. The report called for "an honest assessment of gaps in funding [to] help identify any future threats to achieving outcomes" and for clear reporting when progress against outcomes is slower than expected. Finally, the report noted that planning for outcomes should be an on-going process of sharing best practice and meaningful engagement with the public and communities.

Members may wish to explore with the panel:

1. Policy in school education is frequently administratively achieved or a result of negotiation between the Scottish Government and COSLA ensuring that particular inputs (ASN support staff, counsellors etc.) are in place across the

country. Should local authorities, the Scottish Government, and the Parliament track the impacts of these individual policy compacts on outcomes?

- 2. How do changing datasets impact on understanding outcomes in the longer term?
- 3. Where have there been good examples of planning for evaluation in policy making? Has the panel seen evidence of planning for policies to be changed or reversed in light of evaluation work?

Christie Commission 10 years on

Both the AGS and the interim Chair of the Accounts Commission have recently published blogs reflecting on the ten years since the publication of the final report of the Christie Commission in 2011.

The Christie Commission identified four principles of reform in the face of rising demand and constrained public spending. It said—

"If we are to have effective and sustainable public services capable of meeting the challenges ahead, the reform process must begin now. The principles informing this process are clear:

Reforms must aim to empower individuals and communities receiving public services by involving them in the design and delivery of the services they use.

Public service providers must be required to work much more closely in partnership, to integrate service provision and thus improve the outcomes they achieve.

We must prioritise expenditure on public services which prevent negative outcomes from arising.

And our whole system of public services - public, third and private sectors - must become more efficient by reducing duplication and sharing services wherever possible."

The AGS' blog, <u>Christie's Clarion Call Can't Wait Another Decade</u>, identified limited progress on Christie-based reform. He said—

"Concerted action has been taken to try and implement progressive policies in areas such as community empowerment and self-directed support since Christie was published. But audit work consistently shows a major implementation gap between policy ambitions and delivery on the ground."

The AGS identified a number of barriers to implementing the recommendations of the Christie Commission. These included: a focus on shorter term indicators rather than longer term outcomes; a lack of empowerment of public sector leaders to work collaboratively and deliver change; and a culture which works against risk taking.

The Interim Chair of the Accounts Commission published <u>Christie - It Really Is Now Or Never</u> in October. She echoed the AGS, saying that there was some progress but not enough. She identified fragmented and provider-led provision as well as the continued

focus on inputs rather than how well public services deliver. In terms of how to support the sort of approach envisaged by Christie, she said—

"It requires our politicians to be bold and put our citizens, particularly our most vulnerable citizens, right at the centre of decisions. It requires our executives to be clear and precise about what is required, based on evidence and experience of those living in our communities. It requires all of us to play our part in making change happen. To encourage innovation, to manage risk, to forgive mistakes and then to learn from those mistakes and quickly adapt."

Both the AGS and the Interim Chair of the Accounts Commission noted that the urgency of the pandemic had led to greater collaboration across the public sector. The AGS said—

"The last 18 months have proved that the public sector can deliver transformational change of the kind that Christie envisaged. Since last March, we've seen public bodies disobeying organisational boundaries and delivering 'Christie' at scale and pace. It's been truly impressive and shows what can be done. We all owe them an immense debt of gratitude."

Members may wish to explore with the panel:

- 4. How relevant is Christie to policy making and delivery now?
- 5. What are the barriers to long-term thinking and planning in the public sector and particularly the education, children and skills policy areas?
- 6. How has the pandemic led to "delivering 'Christie' at scale"? What are the lessons to learned in policy approaches?
- 7. Following the OECD review and the AGS and Accounts Commission recent report on school education, there is likely to be a significant programme of reform in the coming years. What key actions should the Scottish Government take to ensure that this programme of reform plans for good outcomes and reflects the Christie principles?

Improving outcomes for young people through school education

<u>This report was published on 23 March 2021</u>. It combined commentary on the Scottish Government's school education policy and delivery and the effects of the pandemic up to January 2021.

The report had six key messages, these were—

- The aims of school education extend beyond academic exam results and include health and wellbeing and vocational learning. The greatest impact of the pandemic has been on pupils who were already living in challenging circumstances.
- Collaboration across the sector is a strength.
- While CfE allows for a diversity of pathways better data is required to understand and measure the breadth of outcomes education seeks to achieve.

- At a national level, there has been some improvement in attainment measures, although the rate of improvement had been inconsistent. And "there is wide variation in education performance across councils, with evidence of worsening performance on some indicators in some councils."
- The progress on closing the attainment gap was described as "limited" and "improvement needs to happen more quickly and there needs to be greater consistency across the country". This will be in the context of recovery from the effects of the pandemic.
- Council spending on primary and secondary education has increased in real terms, however much of this increase in primary and secondary education prior to the pandemic can be attributed to the Scottish Attainment Challenge.

Members have been provided a copy of this report and the submission from Audit Scotland provides further commentary on its key points.

Scottish Government response

There does not appear to have been a formal response to this report. However, the Scottish Government's response to the OECD review also referenced Audit Scotland's report in relation to working to develop measures that better reflect the four capacities.

Public Audit Committee

The Auditor General for Scotland gave evidence to the Public Audit Committee on 9 September on this report.

The AGS' opening statement to the PAC highlighted the breadth of outcomes expected from the education system and the vision of Excellence and Equity (raising attainment for all and closing the poverty-elated attainment gap). The variation in performance and that progress in closing the attainment gap had fallen short of the Scottish Government's aims. He noted that funding for school education had been increasing prior to the pandemic. He said that in the context of recovery from the pandemic and any response to the OECD review, the Scottish Government should, "focus on building co-ordination and good collaboration that help deliver a rapid improvement in outcomes across the country." (Cols 2-3)

The Committee members explored: how this report fitted into the <u>comments and</u> <u>observations the AGS had made on the Christie Report</u> appropriate data to measure progress; synergies with the OECD review's findings; the system's collective response to the pandemic and the impacts of a move to digital learning; the need to understand the impact of the pandemic on different learners; the variety of learner journeys; the comparability of local authorities' performance; the use of SIMD to target funding; and the role of a variety of services to support outcomes.

Scottish Government officials and Gayle Gorman, the Chief Executive of Education Scotland gave evidence to the <u>Public Audit Committee</u> on 30 <u>September</u>. The Committee raised similar themes with these officials as with the AGS. In terms of data on health and wellbeing, the Scottish Government noted that the new <u>Health and Wellbeing census</u> would take place in the current academic year. Officials also highlighted the 11 measures within the National Improvement Framework to measure progress on closing the attainment gap, and indicated that the Scottish Government would be exploring using the

<u>DWP's Children In Low-Income Families</u> methodology for programmes targeted at closing the poverty related attainment gap.

In terms of accountability for variability of performance, the Scottish Government said—

"We do not publish league tables of local authorities by performance. We take the view that the risk of doing so is that it could lead to oversimplified conclusions. That can be demoralising, most importantly for the teaching workforce, all of whom are doing their absolute best in difficult circumstances. We think that the effect that the publication of a league table that shows that a particular authority is at or near the bottom can have is not good." (Col 8)

Members may wish to explore with the panel:

- 8. To what degree have policy initiatives aimed at achieving the twin goals of excellence and equity been outcome focused, encouraged collaboration across services and aimed at long term goals?
- 9. The NIF has 11 measures for determining progress against closing poverty related attainment gap. How are these measures used locally and nationally to support planning for outcomes?
- 10. What measures are used to nationally and locally to understand progress against the first part of the Scottish Government's vision, "Excellence through raising attainment"? Do the focuses of the accountability mechanisms in the system match the aims of the education system and support better outcomes for young people?
- 11. How can geographical variability in performance be best measured and understood?

Colleges and Universities

The Auditor General is responsible for the audit of further education colleges. He appoints external auditors to the 20 incorporated colleges in Scotland and Glasgow Colleges' Regional Board. Scottish universities are autonomous, charitable bodies and, as such, are responsible for appointing their own external auditors. The Auditor General is responsible for the audit of the Scottish Funding Council (SFC) and has powers to undertake performance audits in bodies funded by the SFC, including universities.

Both sectors may also be the subject of reform in the coming years following the SFC Review of Coherent Provision and Sustainability.

Colleges

Audit Scotland has been publishing annual reports on Colleges' finances and performance for several years; the latest full report covered 2017-18. This year, the AGS published a shorter document <u>looking at the year 2019-20</u>.

Prior to the pandemic, Audit Scotland reported that the sector was facing financial pressure both in terms of meeting day-to-day expenditure and maintaining the estate. Student numbers were increasing and there was "considerable variation across colleges in terms of student outcomes."

The latest publication, based on 2019-20, reported that financial pressures remain. It also said—

"The effects of the Covid-19 pandemic are likely to be felt in colleges for years to come. This includes longer-term implications for colleges' financial sustainability, the experience of students and staff, the college estate and the role of the sector in supporting Scotland's recovery and renewal. Responding to this will be challenging, but also offers opportunities to learn from what is working well to enable future change."

On 23 September 2021, the Public Audit Committee took evidence in a round table format from a range of witnesses on Scotland's colleges. The <u>PAC wrote to the Scottish</u> <u>Government on 1 October</u> highlighting the financial health and sustainability of the sector and how the sector is delivering the necessary skills.

Regionalisation

The college sector's structure was substantially reformed in the past decade to a move to regionalisation. A joint SFC and Scottish Government consultation in 2011 set out some of the expected advantages of the regional model:

- Reduced fragmentation and advantages of working at scale, including cost benefits.
- Enhanced capacity to plan and deliver part-time learning across the region, particularly for adults in employment.
- Regionalisation to provide a stronger basis upon which to develop provision for employers and ensure better joint working between schools, colleges and universities.

Members may wish to explore with the panel:

- 12. How has the reported tight financial environment for colleges impacted on outcomes?
- 13. To what degree is it possible to determine whether the aims of college regionalisation have been met? What lessons could be learned for any future reform to the tertiary education sector?

Universities

The then AGS <u>published a report on the finances of Scottish universities</u> in September 2019. This report stated—

"While the sector overall is in good financial health, this masks significant variation across universities, and many sector-level indicators are disproportionately affected by the financial results of three of the four ancient universities. At an aggregate sector level, the operating position has remained broadly stable over the past four years, but six universities reported deficits every year."

The report identified additional pressures facing the sector, particularly the exit from the EU, capital costs, and pensions.

The report noted that Outcome Agreements between the universities and the SFC reflected the priorities of the Scottish Government. However, it said "the absence of targets, and evidence of under-performance against some agreed targets, makes it difficult to determine whether universities are delivering what is expected of them". As noted above, the Government's response to the SFC Review of Coherent Provision and Sustainability indicated that there would be changes to how the SFC agrees and monitors outcomes with the sector.

Members may wish to explore with the panel:

14. Has the right balance been struck in respecting universities independence and holding those organisations accountable for agreed outcomes?

Early Learning and Childcare

The Auditor General and Accounts Commission jointly produced reports on the expansion of ELC to 1,140 hours. The most recent was published in March 2020. It highlighted risks to the delivery of the programme (at that time) and noted that the Scottish Government had made improvements in how the project would be evaluated.

The pandemic delayed the roll-out of the expansion by a year. The <u>Improvement Service's</u> most recent report stated—

"In early August 2021 all local authorities confirmed by correspondence that they were able to offer a place to all eligible children who applied for funded ELC, indicating successful delivery of the expansion to 1140 hours funded ELC."

Members may wish to explore with the panel:

15. How should the evaluation of expansion to 1,140 hours inform any future policy making in this area?

Future work

Audit Scotland is in the process of a performance audit on skills, on behalf of the Auditor General.

The submission from the Auditor General and Accounts Commission identified three areas of interest within their future work programme:

- The impact of the expansion in funded early learning and childcare
- Outcomes for children with additional support needs and for care-experienced children and young people
- Child poverty.

BUDGET AND LOCAL AUTHORITY EXPENDITURE

This section is largely intended as background for members. The first subsection is on the Scottish Government budget and there are no suggested questions here. The second subsection discusses how the local government spending on education has been changing in the past years which the panel may wish to comment on.

Scottish Government Budget

The 2021-22 budget included total funding under 'Education and Skills' of £4.2bn. A further £648m was allocated under Local Authority grants, covering three specific purposes.

The budget supports a variety of work. This is includes funding for colleges and universities, a number of public bodies (e.g. SDS, SQA, Education Scotland, Bòrd na Gàidhlig), and a range of other initiatives.

To illustrate the range and relative scales of the budget lines, the chart below shows the level 2 (in bold) and 3 budgets detailed in the 2021-22 budget.

Education and Skills	£m	
	2020-21	2021-22
Learning, of which:	297.8	316.5
Education Scotland	26.6	29.9
Gaelic	25.2	25.2
Curriculum and Qualifications	44.4	45.1
Workforce, Infrastructure and Reform	97.0	108.8
Education Analytical Services	5.2	4.9
Improvement, Attainment and Wellbeing	99.4	102.6
Children and Families, of which:	149.7	182.5
Care and Justice	43.0	44.3
Care and Protection	34.5	60.3
Disclosure Scotland	21.2	22.9
Office of Chief Social Work Adviser	20.3	21.1
Creating Positive Futures	30.6	33.8
Early Learning and Childcare Programme	39.8	39.8
Advanced Learning and Science, of		
which:	13.4	20.5
Higher Education	7.4	14.5
Qualifications and Accreditation	3.0	3.0
Science Engagement and Advice	3.0	3.0
Scottish Funding Council	1880.1	1911.0
Higher Education Student Support of	005.7	4200.2
which:	925.7	1399.3
DEL [Discretionary funding on Student		
support and tuition fees, etc.]	533.2	983.0
AME [Non-discretionary spending on student		
loans]	392.5	416.3
Skills and Training, of which	264.1	270.2
Skills Development Scotland	224.8	230.9
Employment and Training Interventions	39.3	39.3
COVID Funding	-	68.0
TOTAL EDUCATION AND SKILLS	3570.5	4207.7

The Local Authority Grants under this portfolio are set out below:

Local Government Grants		£m
	2020-21	2021-22
Gaelic	4.5	4.5
Pupil Equity Funding	120.0	120.0
ELC	584.2	521.9

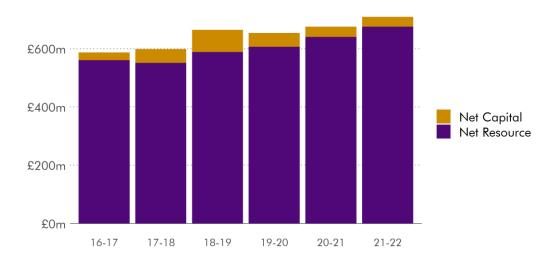
It is beyond the scope of this session to undertake a fulsome analysis of the budgets and the changes year-on-year. The aim of including the two tables above is to illustrate the breadth and complexity of the budget lines under the Education and Skills portfolio. In terms of the complexity, it is worth highlighting the Higher Education Student Support, DEL line, which increased year on year, largely due to a non-cash level 4 line increasing by £430m, due to the modelling of cost of the interest rate subsidy and potential non-repayment of student loans. In addition, policy initiatives can appear in different parts of the budget.

Scottish Funding Council

Colleges and universities receive around £1.8 billion total public investment each year. While colleges rely predominantly on public funding, universities have other income streams including tuition fees and donations.

Funding for Colleges

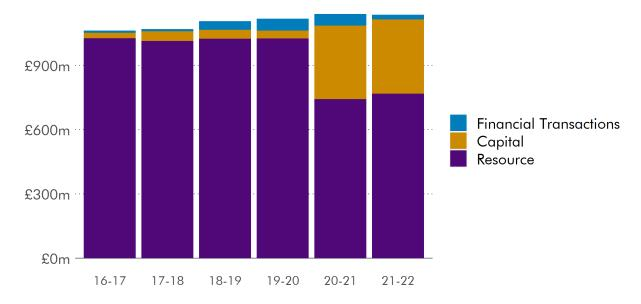
The college resource Scottish Budget allocation has increased in recent years, with the 2021-22 budget up by £35.7m on the previous year to £675.7m. The capital budget has fallen from a high of £76.7m in 2018-19 to £33.7m in 2021-22.



Source: Scottish Budget 2018-19 and Scottish Budget 2021-22

Funding for universities

Over £1bn of funding is allocated to universities in the Scottish Budget each year. The total resource and capital budgets for 2021-22 represented a funding increase of 2.7% on the previous year. Prior to 2020-21, research funding was considered revenue spend. This accounts for the shift from revenue to capital in that year.



Source: Scottish Budget 2018-19 and Scottish Budget 2021-22

Local authority outturns

There are a range of finance statistics collected for councils in Scotland and published by the Scottish Government. These include Provisional Outturns and Budget Estimates which are published around June. The provisional outturns are for the previous financial year and the budget estimates for the current financial year. The Scottish Local Government Finance Statistics is based on the audited accounts of local authorities is published early the following year, normally around February. The different releases can present data in slightly differing ways.

In addition, the Improvement Service publishes its local government benchmarking tool which reports on a high number of measures, including costs per pupil and attainment data by local authority and for Scotland as a whole.

Local government funding on education in the last audited accounts from 2019/20 was £5.3bn net, 48% of the total net spend by local authorities in that year. The LGFS define 'net' as—

"Net revenue expenditure is gross service expenditure minus gross service income. It reflects the amount of service expenditure to be funded by general funding or reserves."

Service income is "total income authorities receive from services, such as service specific grants or income generated through fees, etc." That is, specific ringfenced grants do not appear in the net expenditure in the reported net education spend.

The tables below show local government the expenditure first in Net terms then in gross terms. Both tables are in cash terms.

Local Government Net Expenditure

					£m
	2015-16	2016-17	2017-18	2018-19	2019-20
Education					
Pre- Primary Education	369	403	400	406	384
Primary Education	1,834	1,885	1,904	1,984	2,109
Secondary Education	1,865	1,880	1,865	1,966	2,088
Special Education	533	536	549	576	621
Community Learning	109	102	100	103	103
Other Non- School Funding	25	22	21	19	22
Total NET Education	4,735	4,828	4,839	5,054	5,327

Local Government Gross Expenditure

				£m	
	2015-16	2016-17	2017-18	2018-19	2019-20
Education					
Pre- Primary Education	385	421	440	501	671
Primary Education	1,905	1,973	2,067	2,176	2,302
Secondary Education	1,947	1,976	2,006	2,129	2,270
Special Education	550	552	565	596	642
Community Learning	126	120	119	121	120
Other Non- School Funding	33	29	27	28	30
Total Gross Education	4,946	5,070	5,224	5,551	6,034

Local Government Gross Expenditure

	2015-16	2016-17	2017-18	2018-19	2019-20
Education					

Total Gross Education	4,945,644	5,070,123	5,224,170	5,550,846	6,034,385
Other Non- School Funding	32,804	28,501	27,376	27,772	30,471
Community Learning	125,921	119,881	118,800	120,905	120,173
Special Education	549,727	551,770	565,215	596,061	641,715
Secondary Education	1,946,888	1,975,665	2,005,589	2,128,556	2,269,643
Primary Education	1,905,471	1,973,068	2,066,848	2,176,480	2,301,781
Pre- Primary Education	384,833	421,238	440,342	501,072	670,603

Expenditure in both net and gross terms have increased in the five years between 2015-16 and 2019-20. However, ringfenced monies have become a larger part of the overall spend, particularly in relation to the pre-primary sector. In 2019-20 (using LFR00) the Scottish Government specific grants totalled £510m or 8.4% of gross spend (on funding basis). In 2015-16, Scottish Government specific grants totalled £47m or 1.0% of gross spend.

Prior to the pandemic, a key policy debate was the extent to which local government funding was becoming earmarked for specific Scottish Government priorities. Either in the form of ringfenced monies in the local government settlement or policy-specific funding added to the core funding settlement of local government. In a <u>letter to the Education and Skills Committee in 2019, COSLA stated—</u>

"Protections within 'core' budgets are continuing to increase which impacts Local Government's ability to plan strategically and holistically."

However budgets are being structured, the five years to 2019/20 saw increased expenditure by local authorities in education, rising per pupil spend in real terms, and rising numbers of teachers employed. The inputs increased during that period. This is noted in Audit Scotland's report on Improving Outcomes. That report found—

"Our analysis has not found a link between spending per pupil and educational attainment. For example, councils with higher spending per primary pupil do not always have higher proportions of pupils achieving expected CfE levels in numeracy or literacy. Similarly, councils with higher spending per secondary pupil do not always have higher attainment at senior level, and some with lower spending per pupil have higher rates of attainment. Many factors impact on the average spend per pupil such as teacher demographics, local choices over non ring-fenced elements of the education staffing budget, public-private partnership/ public finance initiative (PPP/PFI) contract costs and arrangements, service design and

¹ There are other categories in gross income (e.g. rent, fees etc).

management structure. Access to [Attainment Scotland Fund] money also has an impact." (para 138)

Members may wish to explore with the panel:

- 16. What are the strengths and weaknesses of a greater proportion of targeted funding in local authorities' education budgets?
- 17. What are the policy implications of the finding that per pupil spend does not correlate to performance? Can the panel share any observations of the characteristics of local authorities that perform well in terms of culture or policy and delivery approaches?

Ned Sharratt SPICe Research 29 October 2021

Note: Committee briefing papers are provided by SPICe for the use of Scottish Parliament committees and clerking staff. They provide focused information or respond to specific questions or areas of interest to committees and are not intended to offer comprehensive coverage of a subject area.

The Scottish Parliament, Edinburgh, EH99 1SP www.parliament.scot

National Outcomes

The National Performance Framework includes 11 National Outcomes. These can be found here: https://nationalperformance.gov.scot/national-outcomes

Underneath each outcome are listed a number of indicators to measure progress against the outcome.

Two of the Outcomes are highlighted in this Annexe, entitles Children and young people, and Education.

Children and young people

The national outcome for children and young people is—

We grow up loved, safe and respected so that we realise our full potential.

Underneath this outcome are a number of indicators. Data collections can take some time to report. The Government reports on whether the indicators are improving, maintaining or worsening – each indicator has criteria for these descriptions. The indicators under the children and young people outcome are—

• Child social and physical development (latest data 2019-20)

This indicator measures the percentage of children with a concern at their 27-30 month review (as a % of children reviewed).

Performance Maintaining

Child wellbeing and happiness (latest data 2016-19 – reported by 3 year averages)

The proportion of children aged 4-12 who had a "abnormal" or "borderline" total difficulties score.

Performance Maintaining

Children's voices (2019)

Percentage of young people who feel adults take their views into account in decisions that affect their lives.

Performance Improving

Healthy start (2020)

This indicator measures the perinatal Mortality Rate per 1,000 births (stillbirths plus deaths in the first week of life).

Performance Maintaining

Quality of children's services (2019)

Percentage of settings providing funded Early Learning and Childcare (ELC) achieving good or better.

Performance Maintaining

Children have positive relationships (2018)

Percentage of S2 and S4 pupils who report to have "three or more" close friends. Performance Maintaining

• Child material deprivation (2017-20)

Percentage of children in combined material deprivation and low income after housing costs (below 70% of UK median income).

Performance Maintaining

Education

The national outcome for education is—

We are well educated, skilled and able to contribute to society.

The Educational attainment indicator has 7 sub-measures. These are—

- Proportion of Primary pupils achieving expected levels literacy
- Proportion of S3 pupils achieving Third Level or better in literacy
- Proportion of Primary pupils achieving expected levels in Numeracy
- Proportion of S3 pupils achieving Third Level or better in Numeracy
- Proportion of school leavers attaining 1 or more award at SCQF Level 4 or above
- Proportion of school leavers attaining 1 or more award at SCQF Level 5 or above
- Proportion of school leavers attaining 1 or more award at SCQF Level 6 or above

The first four are collected through the Achievement of CfE Levels data collection. ACEL was not undertaken in 2020 dues to the pandemic. The changes to the methodology of certification will also mean that data from the 2020 and 2021 cohorts are unlikely to be comparable to previous years. The Scottish Government reports that this indicator is "Performance to be confirmed".

There are three indicators which are still 'in development' and no data has been reported. These are—

- Confidence of children and young people;
- Resilience of children and young people; and
- Engagement in extra-curricular activities.

The remaining indictors under the Education outcome are—

Work place learning (latest data 2019)

This indicator measures the percentage of employees who receive on the job training.

Performance Improving

Young people's participation (2021)

Percentage of young adults (16-19 year olds) participating in education, training or employment.

Performance Maintaining

• Skill profile of the population (2019)

Proportion of adults aged 16-64 with low or no qualifications. Performance Maintaining

• Skill shortage vacancies (2020)

Proportion of establishments reporting at least one skills shortage vacancy. Performance Improving

• Performance Improving (2020)

Proportion of establishments with at least one employee with skills and qualifications more advanced than required for their current job role. Performance Improving